Norwegian School of Economics Bergen, Spring 2021

# NHH



# Gender Diversity and Its Effects on Arms Embargo Violations

Prediction Probability of Embargo Violations With Company Board Diversity

## Christian Petrozza & Alexandre Salmon

Supervisor: Evelina Gavrilova-Zoutman

Master's Thesis in Financial Economics

# NORWEGIAN SCHOOL OF ECONOMICS

This thesis was written as a part of the Master of Science in Economics and Business Administration at NHH. Please note that neither the institution nor the examiners are responsible – through the approval of this thesis – for the theories and methods used, or results and conclusions drawn in this work.

#### Abstract

The research conducted in this report seeks to uncover the effects diversity in corporate board of directors have on the illegal sales of weapons to countries experiencing U.N arms embargoes. From our analysis and for the companies we investigated, we can determine that gender diversity in a company's board of directors does not influence a company's propensity to engage in illegal arms trading. This is evident from linear regression and various fixed effect regressions performed in our analysis. We postulate that the factors contributing to these actions are more complex than attributing them to one sole factor alone and each company's internal and external dynamics will determine how large of a role gender diversity will have in their propensity to engage in illegal arms trading.

## Preface

This master thesis was completed for the fulfilment of requirements needed for graduation from NHH Norwegian School of Economics. It was completed in the spring semester of 2021.

This thesis investigates fields of finance, econometrics, and statistics to examine the relationships between board gender diversity and likelihood of arms embargo violations. The motivation behind this thesis was to investigate the relationship that gender diversity in a company's board of directors had on their propensity to engage in illegal arms trade. By better understanding the factors that influence this behaviour, the UN can create better informed policies to protect the citizens of countries in armed conflicts.

We would like to give a special thanks to out supervisor Evelina Gavrilova-Zoutman for her unwavering support and guidance through our research.

# Contents

1 Introduction	1
2 Literature Review	4
3 Methodology	5
3.1 Data	5
3.2 Research Question	9
3.3 Empirical Strategy	9
3.3.1 Financial Event Studies	10
3.3.2 Distributed-Lag Model	
4 Results	15
5 Discussion	20
6 Conclusion	23
References	25
Appendix	27

## **List of Figures**

1	Events per country and per year used for abnormal returns event study7
2	Mean 3-day abnormal returns for hostile, neutral and peaceful events
3	Yearly mean board diversity for suspected and non-suspected companies15

## List of Tables

1	ACLED events from 2009-2020 with peace agreement talks or fatalities over 50	6
2	Yearly event counts before event overlap elimination and after elimination	6
3	Percent of missing values per year for board diversity data	8
4	Regression summary for OLS and fixed effects regression10	6
5	Regression summary for distributed-lag model18	3

#### **1** Introduction

In many ways violence and conflict have transformed over the past 100 years. Wars once involving nations from around the world have largely ceased and in their stead have been replaced by civil wars, extremist attacks, and coups. It is also important to note that these violent conflicts disproportionately effect developing nations. For example, eight out of ten of the world's poorest countries are suffering, or have recently suffered, from large scale violent conflict (Stewart, 2002). As of 1970 in an effort to reduce these conflicts, the United Nations began imposing arms embargoes, which seek to prevent the sale of weapons to sanctioned countries (United Nations, 2011). This has been used as a substitute to more general trade embargoes that create lasting negative effects for the victims of these hostilities.

However, companies are willing to risk punitive repercussions of illegal arms trading due to the substantial financial compensation available for providing arms to groups in embargoed countries. It is estimated that the black market for small arms trafficking generates in excess of 1 billion dollars a year globally (Stohl, 2005). By doing so they contribute to making the policy and sanctions imposed by the UN ineffective in deescalating warfare. In order to fulfil the objective of these embargoes it is important to be able to identify the companies engaging in these practices and prevent them from continuing in the future. This begs the question; how can we identify companies engaging in illegal arms trading? By answering this question, we can create more informed policy and prevent these activities from transpiring, however data on illicit activities is not readily available to the public. With this in mind we need to consider factors and attributes of weapons companies that may influence them to engage in these behaviors. Of specific interests to our research efforts is how gender diversity of corporate board of directors influences the illegal arms trade.

Since the end of World War II, changes in societal norms and policy transformations have resulted in substantial improvements in the fight for gender-equality. This has led to an increase in women's participation in the workforce that has almost reached parity with that of their male counterparts in Canada (Morissette, 2018). At the same time there has been a similar gender convergence in women's criminal activity, though to a lesser extent (Campaniello, 2019). However, even with the increase in female crime over the past few decades there is still very little data and research associated with this field of study. This is especially true with regards to white-collar crime. At present we see the number of women in upper-level management positions at peak levels and they are only expected to rise (Catalyst, 2020). With

this is mind it is critical to consider if gender diversity in corporate structures has a positive or negative effect on the organizations' propensity to engage in illegal activity.

In recent years, the female representation in large global arms-producing and military service companies has been on an upward trajectory. As of 2019, CEO's of four of the five largest U.S defense contractors: Northrop Grumman, Lockheed Martin, General Dynamics and defense arm of Boeing - were women (Brown & Hellman, 2019). At present, many humanitarian groups and government agencies are concerned about the supply of weapons to countries that are subject to U.N arms embargoes in an effort to quell hostilities. In the past these sanctions have been seemingly effective, however companies have been engaging in illegal arms trading. Is it possible that increased female presence on these boards will reduce the occurrences of these criminal offences? Or conversely, could more female board members result in more nefarious outcomes?

#### Aim of the Thesis

This research paper seeks to identify companies engaging in illegal arms trading between 2009 and 2020 and the effects that gender diversity in their board structure plays in their propensity to engage in these activities. Our thesis is based on the identification strategy in Della Vinga and La Ferrara (2007) and focuses on events that occurred in 11 countries of interest that experienced U.N arms embargoes between 2009 and 2020. The events investigated can be characterized as increasing or decreasing hostilities. If the event has 50 or more casualties it is considered as increasing hostilities, if the event mentions peace talks or agreements it is considered to be decreasing hostilities and if neither of these criteria are met the event is considered as neutral. We obtain data on corporate board diversity for the top 100 arms manufactures according to Stockholm International Peace Research Institute companies and supplemented by small arms companies corresponding to the SIC codes 3482-3484. Then by accessing publicly available financial data for the aforementioned companies through the Refinitiv database, it is possible to analyze returns data that coincides with events increasing or decreasing hostilities in countries under U.N arms embargoes. Suspiciously high abnormal returns associated with events of interest resulted in the company being flagged. To avoid instances where abnormal returns occurred as a result of external factors, we analyze further only companies with at least three flagged events. The companies and their corresponding gender diversity percentages could then be examined by linear regression to see if gender is a significant factor in determining a company's propensity to engage in illegal arms trading.

Other follow up analysis was performed to investigate how gender diversity of corporate board of directors for weapons companies would affect their engagement in illegal arms dealing.

#### Structure of Thesis

For the convenience of the reader, we have outlined the remainder of the thesis as follows. Chapter 2 is a literature review, presenting Della Vinga and La Ferrara (2007) and is the basis for our research. Chapter 3 discusses the methodology. Next, in Chapter 4 the results obtained from our analysis are discussed along with their implications. Finally, in chapter 5 we conclude our findings and look toward next steps for this body of research.

#### 2 Literature Review

The research conducted in this report seeks to uncover the effects diversity in corporate board of directors have on the illegal sale of weapons to countries experiencing U.N arms embargoes. The foundation of this research is based on the identification and strategy in Della Vigna and La Ferrara (2007). The initial questions they were trying to answer focused on which countries were the sales of illicit weapon sales originating from and what companies were involved. The research is based on the belief that well-informed investors have knowledge about companies engaging in illegal arms trades and will thus invest in these companies. These investments can then be observed as abnormal returns in publicly available financial data. The researchers also choose to investigate the effects of the corruption and how it impacts illegal arms trading based on where the companies are headquartered. Based on where companies are headquartered, they can face differing punitive and reputational costs for violation countries are more likely to engage in illegal arms trading.

The results of the analysis revealed that companies were profiting from engaging in the illegal sale of arms and that companies in higher corruption countries were more likely to violate the arms embargoes. We contribute by looking for illegal arms trading between 2009 and 2020, in the period after the sample of Della Vigna and La Ferrara between 1995 and 2005. A similar detection strategy is used in Guidolin and La Ferrara (2007) and Dube et al. (2011). The authors find that by using publicly available financial data surrounding events of interest, they are able to determine the effects these events have on investors and the societal, political and economic conditions they find most favourable. None of these articles look at board composition, however Dube et al. (2011) used a similar detection strategy. In their paper they look at abnormal returns around events, in this case coup authorizations or actual coup events, for detecting the financial impact on multinational companies that stood to benefit from U.S backed coups. Similarly, our team used stock price data centered around events increasing hostilities in U.N embargoed countries to determine if the companies were engaging in illegal arms trading. Our detection strategy differs from Dube et al. (2011) because we choose to use event chains as opposed to single events for selection criteria to conduct further analysis.

#### **3** Methodology

This section will describe the research question, the techniques used for its exploration, and the data collection and manipulation involved in the process. Section 3.1 focuses on the data collection and data exploration of returns, event, and board data. Section 3.2 introduces the research question and the motives behind its exploration. Section 3.3 outlines the techniques and approaches used to examine the research question.

## 3.1 Data

To address the question of diversity and its effects on company engagements in illegal activity we use events data from The Armed Conflict Location & Event Data Project (ACLED) at a country level, Returns data from DataStream at a company level, and company information available on DataStream. The combination of company returns data and events data is all inclusive, meaning regardless of company's headquarters on DataStream they are paired with events of interest determined later in the study. The company specific information is joined based on company name.

Event data collected from ACLED is obtained using the platforms built in dashboard configuration (ACLED, 2021). The events selected were in the date range of January 1<sup>st</sup>, 2009 – April 1, 2020. The region-specific criterion selected events from the following regions: Afghanistan, Iran, Iraq, Liberia, Libya Malawi, Rwanda, Sierra Leone, Somalia, South Sudan, Sudan, Syria, Belarus, Central African Republic, Democratic Republic of Congo, Egypt, Eritrea, Guinea, Ivory Coast, Lebanon, Uzbekistan, Venezuela, Yemen, Zimbabwe. The types of events selected include battles, strategic developments, and riots. ACLED allows for more refined selections within each of these 4 event types but for this analysis all subcategories were selected. Lastly, upon the initial pull of the data all levels of fatality counts were selected and are refined during the analysis to only consist of violent events having 50 or more fatalities. **Table 1** shows the data extracted from ACLED consisted of a total of 534 unique events across all the regions of interest. Of these 534 events 500 were battles, 13 were riots and 21 were strategic developments.

	Battles	Riots	Strategic developments
Afghanistan	73	0	0
Central African Republic	13	0	0
Democratic Republic of Congo	21	0	0
Egypt	8	12	0
Eritrea	1	0	0
Iraq	105	0	0
Lebanon	1	0	0
Libya	17	0	0
Somalia	17	0	20
South Sudan	70	0	0
Sudan	100	1	0
Syria	41	0	1
Yemen	33	0	0

 Table 1: Events per country from ACLED from 2009-2020 with peace agreement talks or fatalities over 50.

To ensure that events have a low probability of falling within another events event-window the events within **Table 1** that met the above criteria are also subject to a date separation criterion that requires days between events to be greater than or equal to 15 days. To account for events occurring on weekends (non-trading days), all events occurring on Saturdays or Sundays are pushed to the next trading day (Monday). Upon elimination of event crossover, the 534 events from ACLED are condensed to 70 events, 67 of which are hostile. **Table 2** shows the yearly distribution of events from before and after the elimination of crossover events and the distribution of these 70 events across countries of origin are seen in **Figure 1**.

Table 2: Events counts per year from ACLED before event overlap elimination and after elimination.

	2009	2010	2011	2012	2013	2014	2015	2016	2017	2018	2019	2020
Before	13	14	35	19	50	50	35	83	123	78	31	3
After	6	6	8	9	6	5	8	4	2	7	7	2

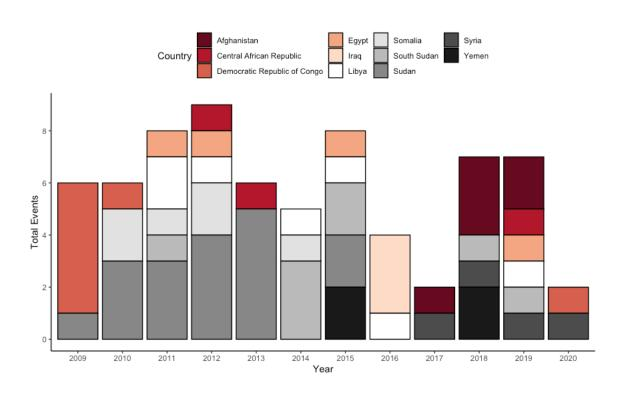


Figure 1: Events of interest per country per year to be used in event study analysis with returns data from companies of interest.

The complete event list of the 70 events of interest can be found in the Appendix, containing information about the country, date of occurrence and description of the event.

The returns data that was used in this study was accessed through Refinitiv's database. Companies of interest were selected by their appearance on the Stockholm International Peace Research Institute top 100 arms-producing and military service companies 2019. They were chosen because they constitute the largest arms dealing companies in the world and are publicly traded companies which means they have available financial data. Another important consideration was trying to select companies headquartered in a variety of different countries to account for different societal, economic, and political conditions. The companies could be queried, and the historic daily closing stock price information was obtained. The return data gathered from Refinitiv has a total of 73 companies with data from January 1<sup>st</sup>, 2009 – December 31<sup>st</sup>, 2020. Using the adjusted closing prices of each company, company specific returns are calculated with the following equation:

$$R_{i,t} = log\left(\frac{c_{i,t}}{c_{i,t-1}}\right)$$

Where  $R_{i,t}$  is the returns of company *i* at time *t*, and c is the closing price of company *i* at time *t*. Company specific returns are used to determine potentially illegal actions regarding violations of arms embargos. The Returns values for each company are joined with each of the 70 chosen events given the event takes place within the available return data range. The returns-event data amalgamation is used to generate all the necessary examination windows needed for event studies. Of the 73 companies from the arms industries of interest for this study 11 do not have significant financial stock data available on DataStream for complete coverage of event date range. On average most companies display 3,000 observations of stock closing price for the study period of 2009-2020.

Based on the same criterion used for selected companies returns data, board information was also obtained for the available companies. This information due to the need for company disclosure is much sparser than the other data used in this study. The data pulled from Refinitiv included a variety of environmental, social, governance, and company controversy information. For the following analysis only information pertaining to board gender diversity was incorporated. Each company had their own year range where information regarding the target variables was reported. However, in general the all-inclusive year range for the entire board data set ranges from 2009-2020. Many companies in the dataset had begun reporting gender diversity information between 2009-2020 when the data became available or when women became board members for the first time. Out of the 73 companies that possess returns data only 64 have listings of board diversity demographics. Of these 64 companies in the year span of 2009-2020, 26% of the observations are missing. Most of the missing observations occur in 2009 & 2020 as seen in **Table 3**.

Year	Total Observations	Percent Missing
2009	71	97
2010	71	54
2011	71	34
2012	71	32
2013	71	32
2014	71	32
2015	71	18
2016	64	8
2017	64	5
2018	71	7
2019	71	8
2020	64	70

Table 3: Percent of missing values per year for board diversity data

### **3.2 Research Question**

The target for this research is to examine the following relationship:

Does the gender diversity of cooperate board structures affect a company's propensity to engage in illegal activities?

This thesis is designed to examine and answer this research question in two stages: determining companies suspected of illegal smuggling and subsequently examining the impact of female diversity on illegal activity. The determination of companies suspected of illegal trading is done with two important social and economic indicators: Events and return data. (McWilliams & Siegel, 1999). The second stage involves using these company indicators of illegal activity to examine the relationship between their presence and the board diversity.

### **3.3 Empirical Strategy**

To investigate the relationship between board diversity and engagement in illegal events a few regression analyses were conducted focusing on the response variable being the binary time and company specific illegal event flag and the explanatory variable being the board diversity. The process is broken down into three separate regression methods, standard OLS, fixed effects and distributed lag models seen in **Equation (1)**, (2), and (3) respectively.

$$I_{i,t} = \beta_0 + \beta_1 d_{i,t} + \varepsilon_{i,t} \tag{1}$$

$$I_{i,t} = \beta_1 d_{i,t} + \mu_i + \theta_t + \varepsilon_{i,t}$$
<sup>(2)</sup>

$$I_{i,t} = \sum_{j=-3}^{3} \beta_j d_{i,t}^j + \mu_i + \theta_t + \varepsilon_{i,t}$$
(3)

Where  $I_{i,t}$  is the binary descriptor for illegal events, zero in absence of an event and one in the presence of an illegal flag.  $d_{i,t}$  is the board diversity for company *i* at time *t*, and  $d_{i,t}^{j}$  is the board diversity for company *i* at time *t* and lag  $-3 \le j \ge 3$ . With  $\mu_i$  and  $\theta_t$  representing the company unit fixed effects and time fixed effects respectively.

#### **Sections 3.3.1 Financial Event Studies**

To determine the suspected presence of illegal activity, an event study using the events data and company financial data is conducted. A financial event study, using the standard methodology for the market model is used for company specific abnormal returns for illegal activity detection. Previous research shows that this method is effective in the detection of illegal event chains (DellaVigna & Ferrara, 2007). The market model, abnormal returns and cumulative abnormal returns used in our market model event study are shown in **Equations** (4), (5) and (6) respectively (Zhou & Cui, 2019).

$$E(R)_{i,t} = \alpha_i + \beta R_{m,t} + \mu_{i,t} \tag{4}$$

$$AR_{i,t} = RR_{i,t} - E(R)_{i,t} \tag{5}$$

$$CAR_{i,T} = \sum_{t=1}^{t=3} AR_{i,t}$$
 (6)

Where  $E(R)_{i,t}$  is the expected returns for company *i* at time *t*,  $R_{m,t}$  denotes the return of the comprehensive index m of the stock market where the listed company *i* was listed on the *t*th day,  $\alpha_i$  and  $\beta$  are the intercept and slope of the market model.  $AR_{i,t}$  is the abnormal returns for company *i* at time *t*, and are determined by the difference between company *i* observed returns at time *t* denoted by  $RR_{i,t}$  and their expected returns at time *t* determined by equation (4). Cumulative abnormal returns for company *i* during time interval T[1,3] is the summation of abnormal returns over time interval T. Massimo Guidolin and Eliana La Ferrara used this methodology that was first presented by John Y. Campbell, Andrew W. Lo, and Craig A. Mackinlay to discover the relationship between cease conflict in Angola and the decrease in abnormal returns around "Angolan" Company portfolios (Guidolin & Ferrara, 2004; Campbell & Lo, 1997).

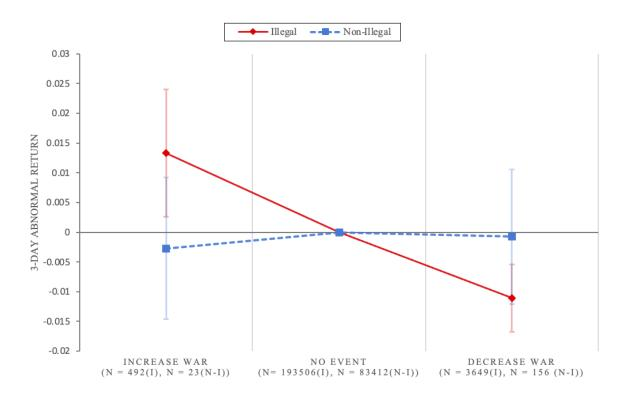
Due to a high degree of academic support of this approach as well as the robustness checks done on all levels of the analysis this method was used for the selection of suspected companies. For every company and every event, a pre-event and event-window are defined. Dube *et al* used a prevent window with of two years, three years prior to the event of interest taking place to estimate the firm-specific abnormal returns (Dube & Kaplan, 2011). However, for our analysis a pre-event window of 90-trading days centered around 90 trading days prior to the event is

chosen. This specification was made to create a balance between event overlap and capturing current company financial stock standing accurately. The market model in **Equation (4)** is used in conjunction with the pre-event window to train a regression model used to predict expected returns over the 20-day event window. The abnormal returns over this event window is determined with **Equation (5)** and the subsequent cumulative abnormal returns with **Equation (6)**. Lastly, a regression examines the relationship between the cumulative abnormal returns and a three-day event window to determine the presence of a suspected illegal instances. Companies that display a 5% significance level around the event date are flagged for that event.

Two important explanations behind the above analysis are warranted to enhance and select companies suspected of illegal activities that will later be used in the diversity studies. The first being the effects of hostile events on a company's business and financial standings. For arms dealing companies, the presence of conflict is always a double-edged sword. On one hand conflict increases the demand for weapons and therefore increases and arms companies overall financial standpoint. But on the other hand, an increase in conflict either moves countries to be put under arms embargos or extends a current arms embargo which would decrease the ability to sell arms and therefore decrease financial standing. With this in mind and the assumption of insider trading that are stated in the research concluded by DellaVigna & Ferrara a hostile event is good for a company who is engaging in illegal trading and therefore will see a spike in returns around these events. Versus a company not engaging in illegal trading will experience little to no fluctuation around them due to the absence of insider trading and financial gain of the company.

The second important notion behind listing a company as being suspected of illegal activity is the importance of illegal event chains vs just illegal events. Illegal event chains are the summation of all suspected illegal events for company i in country c. The importance of using illegal event chains over illegal events is that it reduces the probability of false positives created in the event study. In the event of a company being flagged for an illegal event, they are assigned a tag for that event. If a company reached or exceed three tags, meaning they have been flagged for 3 separate events within a given country they are selected as a company suspected of illegal activity. These companies are then assigned illegal activity indicators for all the years that the events indicating illegal activity occurred in. If a company is flagged, all years that they do not have illegal event flags from the event study are set to 0. For companies where event chains are less than three, all years or set to 0. The event study procedure was then conducted on the 67 events over the 73 companies of interest from 2009-2020. Yielding 36 event chains that are greater than or equal to three. Within these findings there are three companies who have event chains greater than three in multiple countries including: Amphenol Corp., Kratos Defense Solutions, and Leidos. Appendix C depicts all company-country interactions and their corresponding event chains, companies with event chains greater than or equal to three will be formally suspected embargo violating companies in the board analysis study. **Figure 2** depicts the mean 3-day abnormal returns for company-country pairings that are suspected and not suspected of illegal activities for events that increase conflict, decrease conflict and on days where no event occurred. The figure demonstrates the relationship discussed in DellaVigna & Ferrara research around events that increase or decrease conflict and their corresponding influence on 3-day abnormal returns.

**Figure 2**: Average 3-day abnormal returns for around events increasing conflict, decreasing conflict and no events for both companies suspected of illegal activities and those not suspected with 95% confidence intervals.



For company-country pairing that were flagged for illegal activity through the financial event study it is evident that they show higher abnormal returns than companies-country pairings not flagged. Demonstrating that events that increase conflict are resulting in higher-thanexpected stock prices for these flagged companies suspected of not maintaining arms embargo sanctions. Whereas companies not suspected are showing a decrease in financial standing due to the increase in conflict and inability to sell arms.

#### Section 3.3.2 Distributed-lag models

When examining the relationship of interest, it is reasonable to use a fixed effects model with binned endpoints. A standardized time and company unit fixed effects regression to estimate the presence of illegal activity given by  $I_{i,t}$  is shown in **Equation (7)** (Schmidheiny & Seigloch, 2020):

$$I_{i,t} = \sum_{j=-3}^{3} \beta_{j} b_{i,t}^{j} + \mu_{i} + \theta_{t} + \varepsilon_{i,t}$$
(7)

$$b_{i,t}^{j} = \begin{cases} \sum_{s=-\infty}^{j} d_{i,t-s} & \text{if } j = \underline{j} \\ d_{i,t-j} & \text{if } \underline{j} < j < \overline{j} \\ \sum_{s=\overline{j}}^{\infty} d_{i,t-s} & \text{if } j = \overline{j} \end{cases}$$

Where the company fixed effects are denoted by  $\mu_i$  and yearly fixed effects by  $\theta_t$ . The parameter  $\beta_j$  is the treatment effect *j* time periods before or after the event,  $j \le 0$  or  $j \ge 0$  respectively.  $b_{i,t}^j$  is the indicators for the event and binned event endpoints factoring in designed 3 year leads and lags.  $d_{i,t}$  is the indicator for the event year, taking the value of 1 in the year of event treatment and 0 otherwise. For normalization purposes the event indicator for  $\beta_{-1}$  is set to 0. Restricting the effect window to leads  $\overline{j}$ , and lags  $\underline{j}$  equal to 3 implies that the treatment effect before or after j=3 remain constant.

The purpose of this method is to determine the relationship between gender diversity not only during an event period itself but also the effect diversity has leading up to and event and into the future. Findings of the following fixed effects distributed-lag models will aim to address these relationships and uncover more information behind their possible causality. Gasparrini *et al.* uses this the DLM model to account for complex non-linear and delayed associations to describe exposure lag-response associations between public health interventions (Gasparrini & Leone, 2014). This research dives deeper into the method described by Scmediheiny and Seigloch as well as discussing the attributable risk behind such methodologies. Another study conducted by Gasparrini *et al.* used distributed lag non-linear models to examine the

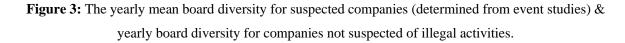
14

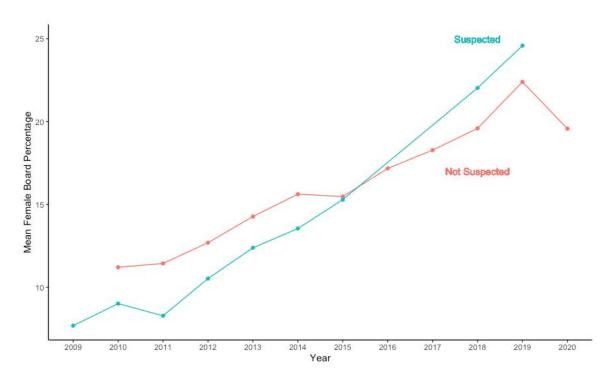
relationships behind temperature and mortality to determine the delayed effects of temperature on mortality rates (Gasparrini & Armstrong, 2010). Using DLM models we will examine the delayed and future effects of illegal activities on board gender diversity.

#### **4 Results**

The following section presents the results of the board analysis event study on the 73 companies of interest. Explaining the findings for the relationships between board diversity and suggested potential of engaging in illegal activities.

Using the list of suspected vs not suspected companies generated from the financial event study, a high-level overview of board diversity differentiation of suspected vs not suspected companies is shown in **Figure 3**. The figure depicts the mean board diversity in each year for suspected and not suspected companies. Intuitively the board diversity percentage is increasing for both groups due to cooperate equality measures, but interestingly suspected companies show a more accelerated increase in mean board diversity parentage than non-suspected companies.





The following analysis focuses on the relationships between suspected intracompany illegal instances generated from the event studies and their corresponding board diversities at time of suspicion. The analysis first looks at the simple linear relationship and progresses into more advanced forms of fixed effects regression and distributed-lag models.

Before performing more in-depth analysis regarding the leading and lagging effects of diversity on illegal activity, simple OLS and fixed effects regressions are completed. The purpose of this portion of the study is to analyze the direct relationship between diversity and illegal activities and if these are significant and directional. **Table 4** shows the standard OLS regression of illegal instances vs diversity (1), the company fixed effects regression (2), and the company and year fixed effects regression (3).

	Dep	vendent variable:	
-		illegal	
	OLS	fel	т
	(1)	(2)	(3)
diversity	-0.005***	-0.010***	-0.003
	(0.001)	(0.002)	(0.002)
Constant	0.192***		
	(0.023)		
Company fixed effects	No	Yes	Yes
Year fixed effects	No	No	Yes
Observations	554	554	554
R <sup>2</sup>	0.034	0.224	0.340
Adjusted R <sup>2</sup>	0.032	0.122	0.236
Residual Std. Error	0.308 (df = 552)	0.294 (df = 489)	0.274 (df = 478)
F Statistic	$19.518^{***}$ (df = 1; 552	2)	
Note:		*p<0.1; **p<	<0.05; ****p<0.01

 Table 4: Regression summary for OLS (1), company fixed effects (2), company and year fixed effects (3)

 for illegal event vs diversity with standard errors clusters on company.

Regarding the OLS regression seen in column (1) the diversity is significant in relationship to the presence (or absence) of an illegal instance determined from the financial event study. Without any unit or time-based fixed effects, a reduced diversity by 0.005% is expected in the presence of an illegal instance. To account for company and year based cofounding factors a fixed effects analysis is conducted. Looking at the relationship between the illegal event predictor variable and the diversity outcome variable within each company. Because of the company specific characteristics that may or may not be influencing the predictor, eliminating these will allow for a more precise determination of the relationship of interest. Two variants of fixed effects regression are examined, both of which look at the relationship between diversity and illegal events and have standard errors clustered on a company level. The difference between the two is that the first examines only company fixed effects where the second examines both year and company fixed effects. The company fixed effects regression

also shows a diversity coefficient that is significant and portrays a 0.010% decrease in diversity in the presence of an illegal event. However, when incorporating both company and yearly fixed effects, the diversity coefficient is no longer significant and shows a coefficient of 0.003% which is much smaller than the previous company based fixed effects regression. This 0.007% difference implies that the 0.010 coefficient in the company fixed effects regression is driven by the year specific effect. The reduction in beta estimation with regards to the illegal parameter along with the lack of statistical significance implies that when company and year based fixed effects are incorporated into a model diversity percentage does not have a strong relationship with the presence of suspected illegal activity.

The purpose behind the following Distributed lag models are to examine the relationship and effect that diversity has on the illegal activities prior or post to an illegal event itself. The regression output in **Table 5** represents the regression of illegal activity flags determined from the event study against diversity zero, one, two, and three years both ahead and behind the illegal event. For the purpose of normalization discussed earlier the year prior to the illegal instance is left out of the regression. Output (1) corresponds to running the regression on the overall board diversity percentages and output (2) is the same technique run on the raw number of females on the board with board size as the control variable.

	Depend	ent variable:
	i	llegal
	(1)	(2)
diversity	-0.003	-0.013
	(0.005)	(0.041)
diversity2P	0.005	-0.001
	(0.005)	(0.035)
diversity3P	0.004	0.028
	(0.004)	(0.041)
diversity1F	0.010	0.063
	(0.007)	(0.049)
diversity2F	-0.008	-0.038
	(0.006)	(0.049)
diversity3F	0.002	0.018
	(0.003)	(0.031)
board_size		-0.008
		(0.017)
Company fixed effects	Yes	Yes
Year fixed effects	Yes	Yes
Observations	198	198
-	0.439	0.429
$\mathbb{R}^2$	01109	
	0.200	0.178
R <sup>2</sup> Adjusted R <sup>2</sup> Residual Std. Error	0.200	

 Table 5: Regression output for Distributed-lag models on diversity percentage (1) and female board

 members (2)

When analyzing the distributed-lag model on diversity percentage the degree of diversity is not significant. The coefficient still depicts a negative relationship like all previous models and has the same magnitude as the company and year fixed effects regression in columns (3) of **Table 4**. The lagged diversity percentage variables, denoted by the coefficient ending in "P" show no significance as well as the leading diversity variables denoted by "F" at the end of the coefficient in **Table 5**. Interestingly all leading and lagging values except for 2 leads post illegal event all have positive coefficients. Indicating that as diversity percentage increases there is an increase for illegal activity in the future as well as if an illegal event occurs there is likely to be high gender diversity in the future. The model in column (2) of **Table 5** uses the same methodology but with raw female board members instead of board diversity and uses board size as a control variable. The results are almost identical with the difference being the magnitude of coefficients due to the measurement unit magnitude

differences. Surprisingly the board size control variable shows a negative coefficient (although not significant), introducing some questions into whether board size regardless of diversity may affect probability of engaging in illegal activities. The distributed lag model indicates that there is a smaller board size in the presence of illegal events.

### 5 Discussion

From our analysis and for the companies we investigated, we can determine that gender diversity in a company's board of directors does not influence a company's propensity to engage in illegal arms trading. This is evident from linear regression and fixed effect regression performed in our analysis. When performing a simple linear regression between the illegal event chains and the gender diversity of the companies at that point in time we observe gender diversity as a significant variable. The same effects are observed when fixed effects at the company level are removed. However, when incorporating both company and year fixed effects the influence of illegal arms trading is less impactful on-board diversity and appears as if the significance found in the company fixed effects analysis is attributed to year based confounding effects. This leads us to believe that gender diversity alone is a poor indicator in determining a company's likelihood of illegal arms dealing. This is because there are likely many factors attributing to a company's decision to engage in illegal weapons sales that vary in degree of impact. This makes it difficult to isolate one characteristic of a company that will indicate its willingness to engage in illegal weapons dealing. Analyzing one of many variables associated with the operations of a company leaves a large room for error and cofounding effects.

Though it is worthwhile to try and understand gender diversity's role in a company's likelihood of engaging in illegal arms trading, it should be noted that the factors contributing to these actions are more complex than attributing them to one sole factor alone. Removing company variability through the fixed effects regression has demonstrated that gender diversity likely plays a larger role at the individual company level. Each company's internal and external dynamics will determine how large of a role gender diversity will have in their propensity to engage in illegal arms trading.

The analysis conducted so far is solely observational, and the examination from of the relationship between illegal activity and diversity is not causal. To examine the causational relationship between these metrics the assumption that companies that are willing to violate arms embargos are not fluctuating the diversity of the board because of the presence of illegal activities must be proven. Confirming this assumption would indicate that the hiring practices around board composition is random with respect to illegal activities and therefore causal estimates from the regression analysis can be concluded. The analysis conducted, including the above regression analyses, does not address this possible relationship between hiring

practices and illegal activities. First to address the pitfalls of the above analysis without the above assumption validation we must examine the econometric assumptions and correlations behind the coefficient estimates of the fixed effects and distributed lag models. In particular, the estimation of  $\beta$  in the above models are made under the assumption that error term of the regression model is uncorrelated with the regressor x (University of Leicester, 2020). In the context of econometrics, in which this study is heavily sectioned in, this assumption is difficult to ensure. In most cases the disturbance term is likely to be compounded from the variable omitted from the regression to limit the disturbance term will result in an estimator that is biased due to the model attributing the relationships of missing variables to the variables present (Hanck, 2020). With respect to our analysis this inhibits the uncovering of the true  $\beta$  estimation for diversity and limits the conclusion of diversity directly affecting illegal activities and not some unlisted variables.

While we recognize the weaknesses of our regression model's ability to predict, our model also has a causal interpretation. It may be expected that increasing gender diversity by one standard deviation would reduce the probability that a company would commit a crime. This is due to the perception that female presence will improve moral judgment, resulting in the company having a lower propensity to engage in illegal arms transactions. This would only be true if gender diversity were exogenous to crime. Conversely, if gender diversity were endogenous to crime, we would observe an increase in gender diversity correlated to an increase in crime. This would suggest that companies are hiring more women in their board of directors in an attempt to improve their image and mask their illicit activities. Our team has observed no significant results, meaning that either there is no relationship between illegal arms trading and gender diversity or that relationship is being masked by causal effects of increased gender diversity on a company's board of directors. We believe it is possible that companies in our dataset are embracing the more nuanced hiring practices of increased gender diversity in their board of directors in an effort to disguise their illegal activity and improve public perception. This results in a positive correlation and endogenous relationship between crime and gender diversity. However, it is also possible that for companies in the dataset their hiring practices are exogenous with respect to crime. This could imply a negative correlation between crime and gender diversity such that as more women are hired to the board of directors' crime is reduced. These negative and positive relationships occurring simultaneously may be the reason we are observing close to zero significance in our regressions.

To ensure we are observing a true causal effect of gender diversity on crime, we need to demonstrate that gender diversity is exogenous. To achieve this, we need to find a reform that impacts gender diversity but does not have any influence on crime. For this, our team decided to look at companies in our dataset that are headquartered in countries that have instituted gender quotas for publicly and state owned companies. These countries include Italy, France, Australia, India, Israel, and Germany. This would mean that the gender diversity of companies located in these countries would be random with respect to crime. As a result, we would be observing gender diversity being influenced by societal and political factors and can assume it is exogenous. Using companies headquartered in these countries we can then determine a causal link between gender diversity and illegal weapons trading.

However, for our dataset we have some limitations that will lead to inconclusive results. Firstly, of the companies in our dataset very few are headquartered in countries that have instituted gender quotas, leaving our team with a small sample size. Another limitation is that many of the countries have only recently legislated gender quotas and have only recached compliance as early as 2019. This leaves our team with very little data to perform an analysis with as well as uncertainty as to when individual companies have met legislation requirements.

Legislation such as gender quotas have obvious benefits such as increased representation of women in largely male dominated boards. For example, prior to gender quotas being instituted in Italy, the average share of women on the boards of directors of publicly listed companies in 2009 was 7%, one of the lowest in Europe (Ferrari, 2016). There are also positive trickle-down effects observed as a result of gender quotas. One such effect is positive stock price reaction to the appointment of a female director in U.S companies (Rosenstein and Wyatt, 1990). Another benefit of increased female representation on board of director's due to gender quotas has been associated with a lower variability of stock market prices (Ferrari 2016). It should also be noted that gender quotas can produce some inadvertently negative effects. It has been observed that when females are appointed to boards of directors voluntarily, there are positive stock price reactions are observed. This demonstrates that policy related to gender diversity has man inherent benefits but must be wielded in a responsible and measured manner to ensure positive results and perceptions.

## 6 Conclusion

The aim of this thesis was to investigate the relationship between gender diversity on the boards of weapons companies and violating arms embargos. Using an events study approach designed by Stefano Della Vinga and Eliana La Ferrara and data from ACLED and DataStream companies suspected of violating arms embargos were determined through abnormal returns and a constant mean model. The analysis yielded 36 company-country specific instances where three or more abnormal returns around event dates were found to be significant. Of these 36 instances there 33 unique companies.

Using companies flagged through the event study analysis, board diversity relationships were examined. Using company specific social, governance, and environmental data also captured on DataStream and fixed effects regression studies the relationship between board gender diversity and suspected arms embargo violations is examined.

The analyses show that there is some relationship between board diversity and arms embargo violations. A simple OLS regression that is unable to account for confounding effects concludes that there is a significant relationship between board diversity and embargo violations. Showing a 0.005% decrease in board diversity in the presence of an illegal instance. When eliminating the confounding effects company specific variation, the relationship still holds true, showing a significance relationship between diversity and illegal events. With a 0.010% decrease in board gender diversity in the presence of an event study illegal instance. However, when incorporating year based confounding effects in addition to company specific variations the relationship between the two variables does not hold significance. Displaying a non-significant coefficient of -0.003% or a decrease in diversity percentage by 0.003% in the presence of an illegal flag. This implies that the significance and magnitude of the company fixed effects model is being driven by the year specific confounding effects. When looking at the leading and lagging effects of board diversity we also see a non-significant relationships between three leads/lags around the illegal event.

This thesis makes a helpful contribution in demonstrating the importance and relevance behind analyzing company characteristics to aid in the otherwise manual review process for arms embargo violations. Event and relational studies provide a means to narrow down companies of suspicion to aid in regulators ability to enforce arms embargos and detect violations. Advance in this field of research will hopefully provide the ability to flag and review companies of suspicion and reduce overall manpower needed to properly enforce such crucial laws.

Although the results only focus on board diversity it is clear that more metrics are needed to better understand an organization's ability and likelihood to participate in illegal weapons trading. This idea is the one of the main drawbacks of this approach, looking at gender diversity exclusively doesn't allow for more advance mapping of company-based descriptors that may also be playing a role. A second drawback to the approach sued in this thesis is the need for companies to both be publicly traded as well as having sufficient information pertaining to board structure. If both these conditions are not met it become hard to extract relational meaning and subsequently use findings to aid in the detection and apprehension of companies violating arms embargos.

Moving forward to try and combat some of the shortfalls of this thesis we urge future research to focus on a more inclusive focus on a company's organizational culture. Trying to identify key performance metrics that may capture a company's viewpoint illegal trading and incorporating them all into relational model. It would also be worthwhile to investigate the presence of a causal relationship between crime and gender diversity.

### References

- Agrawal, J., & Kamakura, W. A. (1995). "The Economic Worth of Celebrity Endorsers: An Event Study Analysis". Journal of Marketing, 59(3), 56.
- Allison, P. D. (2009). "Structural Equation Models with Fixed Effects". Sage, 87–98.
- Baltagi, B. (2003). "Panel Data Analysis". Statistical and Econometric Methods for Transportation Data Analysis. https://doi.org/10.1201/9780203497111.ch6
- Brown, D., Hellman, G., & Bender, B. B. (2019). "How women took over the militaryindustrial complex". POLITICO. https://www.politico.com/story/2019/01/02/howwomen-took-over-the-military-industrial-complex-1049860.
- Cameron, A., & Trivedi, P. K. (2005). "Microeconometrics". Cambridge University Press.
- Campaniello, N. (2019, July 31). "Women in Crime". IZA World of Labor. https://wol.iza.org/articles/women-in-crime/long.
- Campbell, John Y., Andrew W. Lo, & Archie Craig MacKinlay. (1997). "The econometrics of financial markets". Princeton: Princeton University Press.
- Curran, Martin., Moran, D. (2007). "Impact of the FTSE4Good Index on firm price: An event study". Journal of Environmental Management, 82(4), 529–537.
- DellaVigna, S., & Ferrara, E. L. (2007). "Detecting Illegal Arms Trade". American Economic Journal: Economic Policy 2, 26–57.
- Dill, J. (2016). "Forcible Alternatives to War: Legitimate Violence in 21st Century International Relations". Theoretical Boundaries of Armed Conflict and Human Rights, 289–314.
- Dube, Arindrajit., Kaplan, Ethan., Naidu, Suresh. (2011). "Coups, corporations, and Classified Information". The Quarterly Journal of Economics, 126 (2011), 1275-1409.
- Einsiedel, S., Bosetti, L., Cockayne, J., Wan, W., & Salih, C. (2017). "Civil War Trends and the Changing Nature of Armed Conflict". United Nations University Centre for Policy Research.
- Ferrari, Giulia., Ferraro, Valeria., Profeta, Paola., Chiara, Pronzato. (2016). "Gender Quotas: Challenging the Boards, Performance, and the Stock Market". IZA. No. 10239.
- Gasparrini, A., Armstrong, B., and Kenward, M. (2014). "Distributed Lag non-linear models". Statistics in Medicine. (2288):14,55.
- Gasparrini, A., Leone, M. (2014). "Attributable risk from distributed lag models". BMC Med Res Methodol 14, 55 (2014).
- Greene, William H. (2008). Econometric Analysis 6th ed. Upper Saddle River, NJ: Pearson Education, Inc.
- Guidolin, Massimo., La Ferrara, Eliana. (2004). "Diamonds Are Forever, Wars Are Not. Is Conflict Bad for Private Firms?" Center for Economic Policy Research Discussion Paper. 4668.
- Kolari, J. W., & Pynnönen, S. (2010). "Event Study Testing with Cross-sectional Correlation of Abnormal Returns". Review of Financial Studies, 23(11), 3996–4025.
- McWilliams, A., Siegel, D., & Teoh, S. H. (1999). "Issues in the Use of the Event Study Methodology: A Critical Analysis of Corporate Social Responsibility Studies". Organizational Research Methods, 2(4), 340–365.

- Morissette, R. (2018). "The surge of women in the workforce". Government of Canada, Statistics Canada. https://www150.statcan.gc.ca/n1/pub/11-630-x/11-630-x2015009-eng.htm.
- Mummolo, J., & Peterson, E. (2018). "Improving the Interpretation of Fixed Effects Regression Results". Political Science Research and Methods, 6(4), 829–835.
- Naaraayanan, Lakshsmi., Nielsen, Kasper. (2020). "Do gender quotas change attitudes towards female directors?".
- Salinger, M. (1992). "Standard Errors in Event Studies". The Journal of Financial and Quantitative Analysis, 27(1), 39.
- Sarafidis, V., & Wansbeek, T. (2011). "Cross-Sectional Dependence in Panel Data Analysis". Econometric Reviews, 31(5), 483–531.
- Schmidheiny, Kurt., Siegloch, Sebastian. (2020) "On event studies and distributed-lags in twoway fixed effects models: Identification, equivalence, and generalization". Center for European Economic Research Discussion Paper. No.20-017.
- Stewart, F. (2002). "Root causes of violent conflict in developing countries". BMJ. 324(7333): 342-345.
- Stohl, R. J. (2005). "Fighting the Illicit Trafficking of Small Arms". SAIS Review of International Affairs. 25(1), 59–68.
- United Nations. (2011). Arms Embargo Security Council. United Nations. https://www.un.org/securitycouncil/sanctions/1970/exemptions\_measures/armsembargo.
- Vatn, A., & Bromley, D. W. (1997). "Externalities A market model failure". Environmental & Resource Economics, 9(2), 135–151.
- WomenBusinessLeaders:GlobalStatistics.Catalyst.(n.d.).https://www.catalyst.org/research/women-in<br/>management/#:~:text=In%202019%2C%20the%20proportion%20of,this%20percent<br/>age%20remains%20the%20same.&text=Eighty%2Dseven%20percent%20of%20glo<br/>bal,senior%20management%20role%20in%202020.
- Zhou, X., & Cui, Y. (2019). "Green Bonds, Corporate Performance, and Corporate Social Responsibility". Sustainability. 11(23), 6881.

# Appendix

Appendix I: List of analyzed companies.

Company
AECOM
Aerojet Rocketdyne
Airbus Group
Amphenol Corp
ASELSAN ELEKTRONIK SANAYI
Austal
Babcock International Group
BAE Systems
Ball Corp
Bharat Electronics
Boeing
Booz Allen Hamilton
BWX Technologies
CACI International
CAE
Curtiss-Wright Corp
Dassault Aviation
Elbit Systems
Fincantieri

Fluor Corp
Fujitsu
General Dynamics Corp
General Electric
Hanwha Aerospace
Hensoldt
Hindustan Aeronautics
Honeywell International
Huntington Ingalls Industries
IHI Corp
Jacobs Engineering Group
Kawasaki Heavy Industries
KBR
Korea Aerospace Industries
KRATOS DEFENSE AND SECURITY
SOLUTIONS
L3 Technologies
L3HARRIS TECHNOLOGIES INC
Leidos
Leonardo
LIG Nex1
Lockheed Martin Corp
ManTech International Corp

Meggitt
Melrose Industries
Mitsubishi Electric Corp
Mitsubishi Heavy Industries
Moog
NEC Corp
Northrop Grumman Corp
ODK-SATURN
Oshkosh Corp
QinetiQ
Rafael
Raytheon
Rheinmetall
Rolls-Royce
ROSTVERTOL PAO
Saab
Safran
Science Applications International Corp
Serco Group
SMITH & WESSON BRANDS
ST Engineering
STURM RUGER & COMPANY
Team SA

Teledyne Technologies
Textron
Thales
ThyssenKrupp
TransDigm Group
Vectrus
ViaSat
WOOSU AMS CO LTD

Appendix II: Descriptions of chosen events along with their corresponding dates and location of occurrence.

Date	Country	Event
		Army base town Umm Baru has fallen under JEM control. Umm Baru about 100 km from frontier with Chad ( unable to find on
5/25/2009	Sudan	Fallingrain).
7/13/2009	Democratic Republic of Congo	A government attack on a rebel position displaces civilians.
8/19/2009	Democratic Republic of Congo	The Democratic Republic of Congo military said Saturday it had killed or captured more than 500 Rwandan Hutu rebels in the country's east since launching an offensive

	1			· · · ·
				against them six weeks ago.
				Fatalities broken up with
				previous events.
				Over 100 killed in clashes
	Democratic	Republic	of	among ethnic groups. 8,000
11/20/2009	Congo			displaced.
				Democratic Republic of
				Congo forces have retaken
				control of Dongo in the
				countrys north-west where
				recent tribal clashes erupted
				in between the Lobala (or
				Enyele) tribe and the
				Bomboma people. The town
				was taken back from an army
	Democratic	Republic	of	of Enyele led by an animist
12/14/2009	Congo			priest named Udjani.
				157 insurgents and one
				soldier from the Congolese
				army, known as the FARDC,
				were killed in and around the
				town of Inyele between Dec.
	Democratic	Republic	of	31 and Jan 1 when the two
12/31/2009	Congo	republic	01	
12/31/2007	Congo			groups clashed.
				Peace agreement/talks:
				Sheikh Hassan Turki of HI in
				Baidoa for unity talks with
1/25/2010	Somalia			AS. O1/HI vs.
	Somunu			
	1			

		SLM repels attacking
		government troops. No rebel
2/10/2010	Sudan	fatality number available.
		FARDC have killed 90
		Rwandan Hutu rebels since
		launching a new offensive
		late last month. UN troops
		are backing the DR Congo
		army in the operation dubbed
	Democratic Republic of	"Amani Leo" ("Peace Now"
3/10/2010	Congo	in Swahili).
		Clashes somewhere on the
		border between Darfur and
		Bahr al Ghazal. Rizaiqat
		report unconfirmed. SPLA
		claims it fought SAF.
		Unclear how many killed on
4/23/2010	Sudan	each side. 80 wounded.
		Army convoy attacked and
5/13/2010	Sudan	taken.
		Peace agreement/talks:
		Reconciliation meeting
		between SSC militia/group
		and Somaliland government
11/1/2010	Somalia	started in Widh-widh.
11/1/2010	Somunu	started in widh widh.
		On January 28, tens of
		thousands of demonstrators
		took to the streets of
1/28/2011	Egypt	Alexandria, Suez, and Cairo, the capital. Police responded
L		l

	T	
		with tear gas, water cannons,
		rubber bullets, and live
		ammunition in an effort to
		prevent protesters from
		advancing towards the
		central squares of those
		cities. The Ministry of Health
		said 846 persons died during
		the protests in January and
		February. Most of these were
		killed on January 28 and 29.
		Fighting between rival rebel
		groups kills 92 and injures
		164. Twelve civilians were
2/28/2011	Sudan	killed in the crossfire.
		Three Gaddafi fighter killed
		during fighting, bringing the
		total of dead to 117 dead and
		1,300 wounded after a week
3/28/2011	Libya	of fighting.
		Rebels from the newly
		formed SSLM/A of Peter
		Gadet in south Sudans oil-
		rich Unity state continued for
		a second day of aggravated
4/20/2011	Sudan	conflict.
		Libyan government
7/29/2011	Libuo	spokesman claims Gaddafi
//29/2011	Libya	forces have killed 190 rebels

		in three days. Positions not
		reported.
		· · · · · · · · ·
		Cattle raiders of the Murle
		ethnic group crossed the
		border from Sudan, raided
		and looted five
		unincorporated entites and
		clashed with government
8/18/2011	South Sudan	forces.
		The SPLA reports that 30 of
		their soldiers were killed and
		60 members of the Sudanese
		military were killed during
		clashes. The SPLA were
		eventually forced to retreat
9/22/2011	Sudan	from the location.
		Al Shabaab 20 Oct claimed
		to have killed over 70 AU
10/20/2011	Somalia	troops.
10/20/2011	Somana	100ps.
		On 1 February 2012, a
		massive riot occurred at Port
		Said Stadium in Port Said,
		Egypt, following an Egyptian
		Premier League football
		match between El Masry and
		El Ahly. 74 people were
		killed and more than 500
		were injured after thousands
		of El Masry spectators
		stormed the stadium stands
2/1/2012	Egypt	and the pitch. El Ahly ultras
		and provin the range areas

		claim that they were
		specifically targeted given
		their vocal highly televised
		calls for the SCAF to step
		down, as well as their open
		mockery of the previous
		regime and the SCAF. The
		ultras were one of the largest
		organized bodies of
		resistance in street protests
		after the absence of the
		Muslim Brotherhood
		following parliamentary
		elections.
		Southern forces launch an
		attack on government forces
		near al Aabyad, breaking the
		armistice agreement. 150
2/27/2012	Sudan	Sudanese killed.
		Tripartite CAR/Sudan/Chad
		force attacked by Sudanese
		SLM/A Minnawi rebels on
		their base in Am-Dafok in a
		cross-border ambush. At
		least 78 people were killed,
		including 11 CAR and 65
		Sudanese soldiers. Two
		Sudanese soldiers were also
4/18/2012	Central African Republic	abducted.
6/18/2012	Libya	Medical sources at Gharyan hospital announced the

		killing of 62 persons and the
		injury of 137 others in the
		wake of the continuing
		clashes.
		clashes.
		Kenya Defence Forces
		(KDF) who are battling in
		southern Somalia have killed
		73 Al Shabaab militants and
8/14/2012	Somalia	recovered 40 wounded.
		The Sudanese Revolutionary
		Front (SRF) announced
		defeating government forces
		and militias in Fanga area,
9/10/2012	Sudan	East Jebel.
		SRF announces the killing of
		dozens of pro-government
		militia and claims control of
10/17/2012	Sudan	Abu-Delek area.
		70 government troops are
		killed and 150 injured in a
		battle initiated in village of
		Del Daako , Dalko area, NE
		of Kadugli. 6 SPLM-N
		soldiers are also killed.
11/2/2012	Sudan	Rebels keep hold of territory.
		Peace agreement/talks: Al
		Shabaab brokers peace
		between warring Saleban and
12/3/2012	Somalia	Duduble clans in Galguduud.
		Under the peace deal, the

		clans agreed to and bestilities
		clans agreed to end hostilities
		and to compensate each other
		using diya (blood money)
		system.
		Sudan Liberation Movement
		faction led by Minni
		Minnawi (SLM-MM)
		claimed on Sunday killing 43
		Sudanese soldiers and the
		capture of a new area in
		South Darfur, "strategic"
		area of Donki Draissa located
		on the road near the capital
4/15/2013	Sudan	Nyala.
		Renewed violence between
		Abbala and Beni Hussein
		tribesmen left "dozens" dead
		and injured on Wednesday in
6/26/2013	Sudan	North Darfur.
0/20/2013	Sudan	
		Fighting between rival Arab
		tribes in Sudans Darfur
		region spread on Monday,
		after clashes last week left
		scores dead, a leader of one
7/29/2013	Sudan	of the tribes said.
		The director of Omdurman
		hospital Osama Mortada told
		the BBCs Arabic Service that
		21 people sent to his hospital
9/25/2013	Sudan	had died as a result of police
<i>JI 23I 2</i> 01 <i>3</i>	Suuan	use of violence to dispurse

		rioters, and that about 80
		were injured. Later reports
		state that in Omdurman at
		least 79 people were fatally
		hit by bullets in the head and
		the chest.
		At least 75 people were
		reportedly killed and dozens
		wounded in renewed violent
		clashes between the
		Misseriya and Salamat tribes,
		3km west of Mukjar in
10/28/2013	Sudan	Central Darfur.
		Anti-Balaka, accompanied
		by ex-FACA, coordinated
		attacks in PK12, Kasai and
		the Boy Rabe neighbourhood
		in Bangui, sparking clashes
		with ex-Seleka. Fighting then
		spread across Bangui,
		resulting in the deaths of at
		least 394 people between the
12/5/2013	Central African Republic	5th and 7th of December.
		Cattle rustling by attackers
		wearing SPLM-IO uniforms
		in Alabek, Tonj left 113
		people dead (85 attackers and
		28 civilians). Police fought
4/17/2014	South Sudan	with the cattle raiders.
7/1//2017	South Suudii	
0/15/2014		Government and rebel forces
8/15/2014	South Sudan	Government und reber forces

		state. The army reported that
		state. The army reported that
		the rebels attacked
		government positions, and
		that 120 rebels and 6 soldiers
		were killed.
		Brigades from Gharyan
		shelled the Bir Ghanem
		camp, a stronghold of Zintan
		affiliated brigades of al-Qaqa
		and al-Sawaeiq. Al-Aziziyah
		was the site of heavy
		fighting, with the Bin
		Ghanam Camp sustaining
		heavy shelling. According to
		an announcement made by
		Libya Dawn on social media,
		the town itself is now
		considered a military zone
		and all residents have been
		urged to leave. According to
		the Libya Observer at least
		180 fighters were killed in
		two days of fighting and 12
9/22/2014	Libya	others injured.
		Kenyan AMISOM forces kill
		a reported 60 members of al
		Shabaab and recovered five
		vehicles during a battle in
		Buulo Gaduud. The
		operation included a series of
10/7/2014	Somalia	air strikes. The AMISOM
		effort was launched to

		liberate the area, which was
		ultimately successful.
		The Unity state goverment
		announced rebel forces have
		captured Kilo 30 (Sikasik)
		after launching an attack on
		government forces near
10/27/2014	South Sudan	Bentiu.
		Petroleum Facilities Guards
		(PFG) claimed that 77
		members of Libya Dawns
		Operation Sunrise were
		killed in fighting at Wadi
		Ikhila, east of Bin-Jawad.
		The main Sunrise forces
		were forced to pull back into
1/5/2015	Libya	central Bin-Jawad.
		SLM/A-Nur claimed to have
		captured Rokerro, destroying
		the SAF garrison in the area
3/13/2015	Sudan	and killing 68 soldiers.
		In Marib, Houthi-Saleh
		forces took control of the
		strategic camp of Kawfal,
		headquarters of the mutinied
		312th Armored Brigade. This
		came after violent clashes
		with the mutinied Brigade
		led by Colonel Abdo Rabbo
4/22/2015	Vomon	al-Shadadi, loyal to the fled
4/22/2015	Yemen	Maj. Gen. Ali Mohsin al-

Γ		
		Ahmar, and allied Islah and
		Al Qaeda militants. At least
		75 people were killed in
		Marib that day. 18 reported
		fatalities at Mas Military
		Camp coded in another
		event. Remaining 57
		fataltiies coded here.
		Following the discovery of
		the bodies of two Dinka
		soldiers, 60 are killed in
		clashes between Dinka
		herders and Moru and Jur
5/27/2015	South Sudan	locals.
		Clashes between SPLM-N
		and military. Rebels capture
		Wad Abakr for a few hours
		before withdrawing. 57
6/12/2015	Sudan	soldiers killed.
		At least 205 suspected State
		of Sinai militants have been
		killed by security forces
		between Jul.1-3, following
		the coordinated attacks the
		group carried out on Jul.1
7/1/2015	Egypt	(144 coded in other events).
		On August 3, coalition-
		backed Southern Resistance
		forces recaptured the Al
8/2/2015	Vaman	Anad airbase after fierce
8/3/2015	Yemen	clashes with Houthi forces.

3,000groundtroops, including Saudi and Emirati special forces, participated in the battle. The clashes killed 40 pro-Houthi soldiers and 24 Southern Resistance soldiers, and injured 24 others including 1 Saudi soldier. **Other reports say that up to 70 pro-Houthi forces were killed.9/14/2015South SudanClashes between military and SPLA/M-IO in Duar. 12 soldiers killed, 28 wounded, and 50 rebels killed.9/14/2015South SudanOn January 7, Iraqi forces killed 75 Islamic State militants west of the Al- Thurthar district in Anbar province (coded at provincial capital).1/7/2016IraqBetween 55-80 Islamic State militants were killed, in Sirte on 2 October. 8 Bunyan Marsous soldiers (Operation Solid Structure)were killed, 57 wounded and a Dutch photojournalist was also killed are being shot through the chest by an Islamic State (IS) sniper.			3 000 ground traces
9/14/2015       South Sudan       Special forces, participated in the battle. The clashes killed 40 pro-Houthi soldiers and 24 Southern Resistance soldiers, and injured 24 others including 1 Saudi soldier. **Other reports say that up to 70 pro-Houthi forces were killed.         9/14/2015       South Sudan       Clashes between military and SPLA/M-IO in Duar. 12 soldiers killed, 28 wounded, and 50 rebels killed.         1/7/2016       Iraq       On January 7, Iraqi forces killed 75 Islamic State militants west of the Al-Thurthar district in Anbar province (coded at provincial capital).         1/7/2016       Iraq       Between 55-80 Islamic State militants were killed in Sirte on 2 October. 8 Bunyan Marsous soldiers (Operation Solid Structure)were killed, 57 wounded and a Dutch photojournalist was also killed after being shot through the chest by an			
he battle. The clashes killed 40 pro-Houthi soldiers and 24 Southern Resistance soldiers, and injured 24 others including 1 Saudi soldier. **Other reports say that up to 70 pro-Houthi forces were killed. Clashes between military and SPLA/M-IO in Duar. 12 soldiers killed. 28 wounded, and 50 rebels killed. On January 7, Iraqi forces killed 75 Islamic State militants west of the Al- Thurthar district in Anbar province (coded at provincial capital). Between 55-80 Islamic State militants were killed in Sirte on 2 October. 8 Bunyan Marsous soldiers (Operation Solid Structure)were killed, 57 wounded and a Dutch photojournalist was also killed after being shot through the chest by an			-
40 pro-Houthi soldiers and         24 Southern Resistance         soldiers, and injured 24         others including 1 Saudi         soldier. **Other reports say         that up to 70 pro-Houthi         forces were killed.         Clashes between military and         SPLA/M-IO in Duar. 12         soldiers killed, 28 wounded,         9/14/2015         South Sudan         On January 7, Iraqi forces         killed 75 Islamic State         militants west of the Al-         Thurthar district in Anbar         province (coded at provincial         capital).         Between 55-80 Islamic State         militants were killed in Sirte         on 2 October. 8 Bunyan         Marsous soldiers (Operation         Solid Structure)were killed,         57 wounded and a Dutch         photojournalist was also         killed after being shot         through the chest by an			
24       Southern       Resistance         soldiers, and injured 24       others including 1       Saudi         soldier.**Other reports say       that up to 70 pro-Houthi         forces were killed.       Clashes between military and         9/14/2015       South Sudan       Clashes between military and         9/14/2015       South Sudan       On January 7, Iraqi forces         killed       75       Islamic State         militants west of the Al-       Thurthar district in Anbar         province (coded at provincial       capital).         1/7/2016       Iraq         Between 55-80 Islamic State       militants were killed in Sirte         on 2       October. 8       Bunyan         Marsous soldiers (Operation       Solid Structure)were killed,         57       wounded and a Dutch       photojournalist was also         killed       after being shot         through the chest by an       Specificantic State			the battle. The clashes killed
soldiers, and injured 24 others including 1 Saudi soldier. **Other reports say that up to 70 pro-Houthi forces were killed.9/14/2015South SudanClashes between military and SPLA/M-IO in Duar. 12 soldiers killed. 28 wounded, and 50 rebels killed.9/14/2015South SudanOn January 7, Iraqi forces killed 75 Islamic State militants west of the Al- Thurthar district in Anbar province (coded at provincial capital).1/7/2016IraqBetween 55-80 Islamic State militants were killed in Sirte on 2 October. 8 Bunyan Marsous soldiers (Operation Solid Structure)were killed, 57 wounded and a Dutch photojournalist was also killed after being shot through the chest by an			40 pro-Houthi soldiers and
othersincluding1Saudi soldier. **Other reports say that up to 70 pro-Houthi forces were killed.9/14/2015South SudanClashes between military and SPLA/M-IO in Duar. 12 soldiers killed. 28 wounded, and 50 rebels killed.9/14/2015South SudanOn January 7, Iraqi forces killed 75 Islamic State militants west of the Al- Thurthar district in Anbar province (coded at provincial capital).1/7/2016IraqBetween 55-80 Islamic State militants were killed in Sirte on 2 October. 8 Bunyan Marsous soldiers (Operation Solid Structure)were killed, 57 wounded and a Dutch photojournalist was also killed after being shot 			24 Southern Resistance
soldier. **Other reports say that up to 70 pro-Houthi forces were killed. Clashes between military and SPLA/M-IO in Duar. 12 soldiers killed, 28 wounded, and 50 rebels killed. On January 7, Iraqi forces killed 75 Islamic State militants west of the Al- Thurthar district in Anbar province (coded at provincial capital). Between 55-80 Islamic State militants were killed in Sirte on 2 October. 8 Bunyan Marsous soldiers (Operation Solid Structure)were killed, 57 wounded and a Dutch photojournalist was also killed after being shot through the chest by an			soldiers, and injured 24
hat up to 70 pro-Houthi         forces were killed.         9/14/2015         South Sudan         On January 7, Iraqi forces         killed 75 Islamic State         militants west of the Al-         Thurthar district in Anbar         province (coded at provincial         capital).         Between 55-80 Islamic State         militants were killed in Sirte         on 2 October. 8 Bunyan         Marsous soldiers (Operation         Solid Structure)were killed,         57 wounded and a Dutch         photojournalist was also         killed after being shot         through the chest by an			others including 1 Saudi
9/14/2015       South Sudan       Clashes between military and SPLA/M-IO in Duar. 12 soldiers killed, 28 wounded, and 50 rebels killed.         9/14/2015       South Sudan       On January 7, Iraqi forces killed 75 Islamic State militants west of the Al-Thurthar district in Anbar province (coded at provincial capital).         1/7/2016       Iraq       Between 55-80 Islamic State militants were killed in Sirte on 2 October. 8 Bunyan Marsous soldiers (Operation Solid Structure)were killed, 57 wounded and a Dutch photojournalist was also killed after being shot through the chest by an			soldier. **Other reports say
Image: constraint of the second sec			that up to 70 pro-Houthi
9/14/2015South SudanSPLA/M-IO in Duar. 12 soldiers killed, 28 wounded, and 50 rebels killed.9/14/2015South SudanOn January 7, Iraqi forces killed 75 Islamic State militants west of the Al- Thurthar district in Anbar province (coded at provincial capital).1/7/2016IraqBetween 55-80 Islamic State militants were killed in Sirte on 2 October. 8 Bunyan Marsous soldiers (Operation Solid Structure)were killed, 57 wounded and a Dutch photojournalist was also killed after being shot through the chest by an			forces were killed.
9/14/2015South Sudansoldiers killed, 28 wounded, and 50 rebels killed.9/14/2015On January 7, Iraqi forces killed 75 Islamic State militants west of the Al- Thurthar district in Anbar province (coded at provincial capital).1/7/2016IraqBetween 55-80 Islamic State militants were killed in Sirte on 2 October. 8 Bunyan Marsous soldiers (Operation Solid Structure)were killed, 57 wounded and a Dutch photojournalist was also killed after being shot through the chest by an			Clashes between military and
9/14/2015       South Sudan       and 50 rebels killed.         On January 7, Iraqi forces killed 75 Islamic State militants west of the Al-Thurthar district in Anbar province (coded at provincial capital).         1/7/2016       Iraq         Between 55-80 Islamic State militants were killed in Sirte on 2 October. 8 Bunyan Marsous soldiers (Operation Solid Structure)were killed, 57 wounded and a Dutch photojournalist was also killed after being shot through the chest by an			SPLA/M-IO in Duar. 12
Image: constraint of the stateOn January 7, Iraqi forcesVilled 75 Islamic Statemilitants west of the Al- Thurthar district in Anbar province (coded at provincial capital).1/7/2016IraqBetween 55-80 Islamic State militants were killed in Sirte on 2 October. 8 Bunyan Marsous soldiers (Operation Solid Structure)were killed, 57 wounded and a Dutch photojournalist was also killed after being shot through the chest by an			soldiers killed, 28 wounded,
killed 75 Islamic State militants west of the Al- Thurthar district in Anbar province (coded at provincial capital). Between 55-80 Islamic State militants were killed in Sirte on 2 October. 8 Bunyan Marsous soldiers (Operation Solid Structure)were killed, 57 wounded and a Dutch photojournalist was also killed after being shot through the chest by an	9/14/2015	South Sudan	and 50 rebels killed.
1/7/2016Iraqmilitants west of the Al- Thurthar district in Anbar province (coded at provincial capital).1/7/2016IraqBetween 55-80 Islamic State militants were killed in Sirte on 2 October. 8 Bunyan Marsous soldiers (Operation Solid Structure)were killed, 57 wounded and a Dutch photojournalist was also killed after being shot through the chest by an			On January 7, Iraqi forces
1/7/2016Thurthar district in Anbar province (coded at provincial capital).1/7/2016IraqBetween 55-80 Islamic State militants were killed in Sirte on 2 October. 8 Bunyan Marsous soldiers (Operation Solid Structure)were killed, 			killed 75 Islamic State
1/7/2016Iraqprovince (coded at provincial capital).1/7/2016IraqBetween 55-80 Islamic State militants were killed in Sirte on 2 October. 8 Bunyan Marsous soldiers (Operation Solid Structure)were killed, 57 wounded and a Dutch photojournalist was also killed after being shot through the chest by an			militants west of the Al-
1/7/2016       Iraq       capital).         Between 55-80 Islamic State       militants were killed in Sirte         on 2 October. 8 Bunyan       Marsous soldiers (Operation         Solid Structure)were killed,       57 wounded and a Dutch         photojournalist was also       killed after being shot         through the chest by an			Thurthar district in Anbar
Between 55-80 Islamic State militants were killed in Sirte on 2 October. 8 Bunyan Marsous soldiers (Operation Solid Structure)were killed, 57 wounded and a Dutch photojournalist was also killed after being shot through the chest by an			province (coded at provincial
militants were killed in Sirte on 2 October. 8 Bunyan Marsous soldiers (Operation Solid Structure)were killed, 57 wounded and a Dutch photojournalist was also killed after being shot through the chest by an	1/7/2016	Iraq	capital).
militants were killed in Sirte on 2 October. 8 Bunyan Marsous soldiers (Operation Solid Structure)were killed, 57 wounded and a Dutch photojournalist was also killed after being shot through the chest by an			
on 2 October. 8 Bunyan Marsous soldiers (Operation Solid Structure)were killed, 57 wounded and a Dutch photojournalist was also killed after being shot through the chest by an			Between 55-80 Islamic State
Marsous soldiers (Operation Solid Structure)were killed, 57 wounded and a Dutch photojournalist was also killed after being shot through the chest by an			militants were killed in Sirte
Solid Structure)were killed, 57 wounded and a Dutch photojournalist was also killed after being shot through the chest by an			on 2 October. 8 Bunyan
57 wounded and a Dutch photojournalist was also killed after being shot through the chest by an			Marsous soldiers (Operation
photojournalist was also killed after being shot through the chest by an			Solid Structure)were killed,
killed after being shot through the chest by an			57 wounded and a Dutch
through the chest by an			photojournalist was also
			killed after being shot
10/3/2016LibyaIslamic State (IS) sniper.			through the chest by an
	10/3/2016	Libya	Islamic State (IS) sniper.

		On Oct 24, the joint Iraqi
		forces from the army, police,
		and peshmerga renewed
		operations along several axes
		in Mosul and attacked IS
		positions, and recaptured 9
		villages northeast of Mosul, and killed at least 299
		militants and destroyed 20
		vehicles bombs and 45
		bombs (79 fatalities coded in
		other events). This included
		the Peshmerga forces
		capturing three villages
		(Ibrahim al-Khalil, Al-
		Adalah and Kani Harami)
		near Mosul where they killed
		51 militants, and destroyed
		three vehicles and 23
10/24/2016	Iraq	explosive devices.
		On 12 November 2016,
		Peshmerga forces, supported
		by Yazidi militias, had
		recaptured Bashiqah from
		ISIL elements in cooperation
		with Global coalition forces
		who backed Peshmerga
		forces with helicopter
		aircraft. 100 ISIL elements
	-	have been reportedly killed
11/14/2016	Iraq	in the liberation phase of

		Bashiqah (22 fatalities coded
		in previous events).
		74 anti-government militias
		(suspected Taliban members)
		were killed in operations
		conducted by Afghan
		security troops in different
7/24/2017	Afghanistan	parts of Faryab province.
		Clashes took place between
		Syrian Democratic Forces,
		supported by Coalition
		airstrikes, against Islamic
		State fighters in areas of the
		northern and northeastern
		countryside of Deir-ez-Zor
		city, where QSD forces
		advanced to control at least 4,
		and possibly up to 6, new
		villages under the cover of
		shelling. At least 75
		individuals died during the
11/6/2017	Syria	clashes in the governorate.
		Security officials reported on
		January 13, 2018 (coded over
		the previous week), that 132
		Taliban fighters had been
		killed (53 coded in separate
		events) and 80 wounded in
		joint Afghan and NATO
		operations in Tarinkot city,
1/9/2018	Afghanistan	Urozgan Province.

		On February 4th, 80 Taliban
		militants were killed, and 30
		more wounded, during joint
		Afghan air and ground
		operations to retake control
		of Gormach district, Faryab
		province. However, by the
		end of the operation, Taliban
		retained controlled of the
2/5/2018	Afghanistan	district.
		Clashes took place between
		regime and allied militias
		against IS fighters in areas on
		the southern outskirts of
		Damascus city, killing at
		least 74 regime and allied
		militia forces and 59 IS
4/26/2018	Syria	fighters.
		On 6th July, raiders from the
		Murle ethnic group attacked
		members of the Jieh ethnic
		group, in Jubel Bum county
		in Boma state (Jonglei).
		According to the Boma state
		minister for local
		government, 86 people were
		killed (across both sides),
		whilst 14 Jieh and 9 Murle
		were injured. He also stated
7/6/2010		that 42,000 heads of cattle
7/6/2018	South Sudan	were stolen, and that

		allegedly military generals
		were involved.
		As reported on Oct 8, joint
		Afghan and NATO military
		forces conducted ground and
		air raids against the Taliban
		in Shirin Tagab district,
		Faryab province and
		Charbolak district, Balkh
		province. 113 militants were
		killed. 11 were arrested, and
		9 were wounded. Taliban
		sources claimed 1 Afghan
		soldier was killed in the
		clashes. 114 fatalities coded
10/8/2018	Afghanistan	across two events.
		National Resistance forces,
		with coalition air support,
		took control of Al Matahen
		junction and the Red Sea
		Four Mills at al Mataheen in
		Al Hali district, Al Hudaydah
		governorate after clashes
		with Houthi forces. Reports
		said that 53 Houthi fighters
		and 13 anti-Houthi fighters
		were killed on the 5
		November 2018 as anti-
		Houthi fighters took control
		of Madinat Amal and the Red
11/5/2018	Yemen	Sea Mills factory.

	1	
		Anti-Houthi Giants Brigade
		forces and local Zaraniq
		tribesmen claimed to have
		thwarted an attack of as many
		as 300 pro-Houthi fighters
		east of Durayhimi, south of
		Hodeidah city in western
		Yemen, killing 50 fighters
		and injuring 60 others. 8 anti-
		Houthi fighters were also
12/17/2018	Yemen	reported killed.
		As reported on March 16th,
		over 24 hours, Afghan
		military forces conducted
		operations against suspected
		Taliban and/or IS militants in
		Murghab district, Badghis
		province. 51 militants were
		killed and tens of weapons
3/15/2019	Afghanistan	were destroyed.
		On May 16, Military Forces
		announced that 47 suspected
		IS militants and five soldiers
		were killed and 4 wounded
		during clashes in Sinai. 300
		explosives were defused and
		many weapons seized during
		the operations. Military Air
		Forces reportedly claimed
5/16/2010		the destruction of 30
5/16/2019	Egypt	hideouts. (location of clashes

		unknown adad as Al Arish
		unknown- coded as Al Arish
		geoprecision 3).
		On June 26, GNA forces
		backed by airstrikes fully
		recaptured the town of
		Gharyan from the LNA, the
		town functioned as the main
		forward operating base and
		harbored the central
		operations room. Nine GNA
		fighters were killed in the
		process of recapturing
		Gharyan while GNA forces
		arrested 150 LNA militiamen
		and mercenaries, and seized
		advanced weaponry,
		vehicles, drones, and other
		equipment. A number of
		wounded LNA militiamen
		were said to have been
		executed at the Gharyan
		Hospital and LNA
		acknolwedged that it lost 43
6/26/2019	Libya	fighters.
		On 18 August, 2019, clashes
		took place between regime
		and pro-regime militia forces
		including the Tiger forces
		against opposition and
		Islamist factions in the
8/10/2010	Georgia	northwestern outskirts of
8/19/2019	Syria	Khan Shaykun in southern

		T 11 1 . • 1 • • •
		Idleb countryside amid
		Syrian and Russian airstrikes
		and an exchange of shelling
		barrages between both sides.
		As clashes continued, HTS
		detonated a SVBIED and
		regime forces and their allied
		forces achieved some
		advances and entered the
		city. As a result of the
		clashes, 62 opposition and
		Islamist fighters and 35
		regime and allied fighters
		were killed. 2 civilians were
		also killed by a Russian
		airstrike. Total fatalities
		coded to 100 to account for
		the HTS suicide operative.
		As reported on October 25
		2019, over the past 24 hours,
		62-63 Taliban militants were
		killed and 13-15 were
		wounded by Afghan and
		NATO forces attacks and
		airstrikes in Chishti Sharif
10/24/2019	Afghanistan	district, Herat.
		On 29 November 2019, the
		Gak and Manuer sections of
		the Pakam Dinka clan
		clashed once again in or near
		Maper (Lakes state). Reports
11/29/2019	South Sudan	indicate at least 56 were
		indicate at least 50 were

		killed (some of whom may
		have died of injuries from the
		previous clash on 27
		November), and that over
		100 were injured between
		this clash and the clash on 27
		November. UN peacekeepers
		have been deployed to Mapel
		from Rumbek.
		On 18 December 2019,
		armed clashes took place
		between MLCJ and FPRC in
		Bihera, close from Birao (12
		km). At least 59 figthers were
		killed and 12 others injured,
12/18/2019	Central African Republic	mainly from the MLCJ.
		On 9 January 2020, FARDC
		took back Madina (Beni)
		from the ADF. 40 fighters
		and 30 FARDC were killed
	Democratic Republic of	during these clashes 70 other
1/9/2020	Congo	soldiers were injured .
		On 27 February 2020,
		opposition and Islamist
		factions and Turkish forces
		captured Saraqab and the
		nearby Shapur Farm in Idleb
		following clashes with
		regime and pro-regime
2/27/2020	Surio	militia forces amid Russian
	Syria	airstrikes and Turkish

shelling. During the clashes,
25 opposition and Islamist
fighters were killed while
regime and loyal forces
suffered 36 fatalities. Total
fatalities coded to 61.

Appendix III: Company reactions corresponding to events in embargoed countries.

Name	Reactions
Kawasaki Heavy Industries	5
L3HARRIS	
TECHNOLOGIES INC	5
ThyssenKrupp	5
Amphenol Corp.	4
Leidos	4
Meggitt	4
Melrose Industries	4
Mitsubishi Electric Corp.	4
Mitsubishi Heavy Industries	4
Rolls-Royce	4
ST Engineering	4
WOOSU AMS CO LTD	4
	Kawasaki Heavy IndustriesL3HARRIS TECHNOLOGIES INCThyssenKruppAmphenol Corp.LeidosMeggittMelrose IndustriesMitsubishi Electric Corp.Mitsubishi Heavy IndustriesRolls-RoyceST Engineering

Democratic Republic of	KRATOS DEFENSE AND	
Congo	SECURITY SOLUTIONS	3
Demogratio Demuklia of		
Democratic Republic of Congo	Leidos	3
Congo	Leidos	5
Democratic Republic of		
Congo	Northrop Grumman Corp.	3
Egypt	Thales	3
Libya	IHI Corp.	3
	KRATOS DEFENSE AND	
Libya	SECURITY SOLUTIONS	3
South Sudan	Amphenol Corp.	3
South Sudan	KBR	3
South Sudan	Oshkosh Corp.	3
Sudan	AECOM	3
Sudan	Airbus Group	3
Sudan	Bharat Electronics	3
Sudan	CACI International	3
Sudan	Dassault Aviation	3
Sudan	Fujitsu	3
Sudan	Honeywell International	3
Sudan	Jacobs Engineering Group	3

	L	
	KRATOS DEFENSE AND	
Sudan	SECURITY SOLUTIONS	3
Sudan	L3 Technologies	3
Sudan	QinetiQ	3
Sudan	Raytheon	3
Sudan	Rheinmetall	3
Sudan	Serco Group	3
		-
Sudan	ViaSat	3
	DADO	2
Afghanistan	BAE Systems	2
		2
Afghanistan	L3 Technologies	2
Afghanistan	Leonardo	2
Argnanistan	Leonardo	2
Afghanistan	Meggitt	2
Aighanistan	Wieggitt	2
Afghanistan	Mitsubishi Heavy Industries	2
' iighunistun	Wittsubisiii Heavy industries	2
Afghanistan	Saab	2
- inghumistum	Suit	-
Afghanistan	Teledyne Technologies	2
8		
Democratic Republic of		
Congo	AECOM	2
Democratic Republic of		
	Avetal	
Congo	Austal	2
Democratic Republic of		
1		
Congo	General Dynamics Corp.	2

Domogratio	Donuhlio	of		
Democratic	Republic	01		
Congo			Jacobs Engineering Group	2
Democratic	Republic	of		
Congo			L3 Technologies	2
Democratic	Republic	of		
Congo			Lockheed Martin Corp.	2
Democratic	Republic	of		
Congo			Melrose Industries	2
0				
Democratic	Republic	of		
Congo	Ĩ		NEC Corp.	2
Congo			NEC Corp.	2
Democratic	Republic	of		
			Douthoon	2
Congo			Raytheon	2
Democratic	Republic	of		
	Republic	01		
Congo			Rolls-Royce	2
Democratic	Dopublic	of		
	Republic	01		
Congo			Thales	2
Egypt			Airbus Group	2
Eaunt			Desing	2
Egypt			Boeing	2
Egypt			Curtiss-Wright Corp.	2
Lgypt			Curuss- wright Corp.	2
Egypt			Hanwha Aerospace	2
1-61 Pt			runwing recopuee	-
Egypt			Honeywell International	2
-0,10				-
Egypt			Leidos	2
Egypt			Raytheon	2
Egypt			Rolls-Royce	2
•				

Egypt	Safran	2
Egypt	Serco Group	2
Iraq	ManTech International Corp.	2
Libya	BAE Systems	2
Libya	Safran	2
Libya	ThyssenKrupp	2
Somalia	Aerojet Rocketdyne	2
Somalia	IHI Corp.	2
Somalia	Mitsubishi Heavy Industries	2
Somalia	Serco Group	2
Somalia	ST Engineering	2
South Sudan	ASELSAN	2
	ASELSAN ELEKTRONIK	
South Sudan	SANAYI	2
South Sudan	Ball Corp.	2
South Sudan	Fluor Corp.	2
South Sudan	General Electric	2
South Sudan	Honeywell International	2
South Sudan	Huntington Ingalls Industries	2
South Sudan	IHI Corp.	2
South Sudan	Jacobs Engineering Group	2

	KRATOS DEFENSE AND	
South Sudan	SECURITY SOLUTIONS	2
South Sudan	Leonardo	2
South Sudan	Raytheon	2
South Sudan	ViaSat	2
Sudan	Aerojet Rocketdyne	2
Sudan	Austal	2
Sudan	Babcock International Group	2
Sudan	BAE Systems	2
Sudan	Ball Corp.	2
Sudan	CAE	2
Sudan	Curtiss-Wright Corp.	2
Sudan	Fluor Corp.	2
Sudan	General Dynamics Corp.	2
Sudan	Hanwha Aerospace	2
Sudan	KBR	2
Sudan	Moog	2
Sudan	NEC Corp.	2
Sudan	Oshkosh Corp.	2
Sudan	Safran	2
Sudan	Thales	2

Sudan	TransDigm Group	2
Yemen	Airbus Group	2
Yemen	Hanwha Aerospace	2
Yemen	Honeywell International	2
Yemen	Huntington Ingalls Industries	2
Yemen	Lockheed Martin Corp.	2
Yemen	Moog	2
Yemen	NEC Corp.	2
Yemen	Rolls-Royce	2
Afghanistan	Amphenol Corp.	1
Afghanistan	ASELSAN	1
	ASELSAN ELEKTRONIK	
Afghanistan	SANAYI	1
Afghanistan	Babcock International Group	1
Afghanistan	Boeing	1
Afghanistan	BWX Technologies	1
Afghanistan	Fincantieri	1
Afghanistan	Hanwha Aerospace	1
Afghanistan	Korea Aerospace Industries	1
	L3HARRIS	
Afghanistan	TECHNOLOGIES INC	1

Afghanistan	Leidos	1
Afghanistan	Melrose Industries	1
Afghanistan	Mitsubishi Electric Corp.	1
Afghanistan	NEC Corp.	1
Afghanistan	QinetiQ	1
Afghanistan	Raytheon	1
Afghanistan	Rolls-Royce	1
Afghanistan	Safran	1
Afghanistan	SMITH WESSON BRANDS	1
Afghanistan	Thales	1
Afghanistan	ThyssenKrupp	1
Afghanistan	TransDigm Group	1
Afghanistan	ViaSat	1
Central African Republic	Austal	1
Central African Republic	Babcock International Group	1
Central African Republic	Ball Corp.	1
Central African Republic	Bharat Electronics	1
Central African Republic	CACI International	1
Central African Republic	Dassault Aviation	1
Central African Republic	Elbit Systems	1
Central African Republic	Fujitsu	1

Control African Departite		1
Central African Republic	IHI Corp.	1
Central African Republic	Kawasaki Heavy Industries	1
Central Antean Republic	Kawasaki ficavy fildusules	1
	L3HARRIS	
Control African Donublia		1
Central African Republic	TECHNOLOGIES INC	1
Central African Republic	Leidos	1
Contrair Finitean Republic		1
Central African Republic	Meggitt	1
	20	
Central African Republic	Mitsubishi Electric Corp.	1
Central African Republic	Mitsubishi Heavy Industries	1
Central African Republic	Oshkosh Corp.	1
Central African Republic	Rheinmetall	1
	<b>a a</b>	1
Central African Republic	Serco Group	1
Central African Republic	SMITH WESSON BRANDS	1
Central African Republic	SWITTI WESSON DRANDS	1
Central African Republic	Thales	1
Contrair Finitean Republic	i nui ob	1
Central African Republic	ThyssenKrupp	1
	<b>J</b> 11	
Democratic Republic of		
Congo	Aerojet Rocketdyne	1
	- J J.	
Democratic Republic of		
Congo	Amphenol Corp.	1
Democratic Republic of		
Congo	ASELSAN	1
Democratic Republic of	ASELSAN ELEKTRONIK	
Congo	SANAYI	1
		*

Democratic	Republic	of		
Congo	1		Babcock International Group	1
			······································	
Democratic	Republic	of		
Congo			Ball Corp.	1
Democratic	Republic	of		
Congo			Booz Allen Hamilton	1
Democratic	Republic	of		
Congo	nepuone	01	CACI International	1
Congo			CACI international	1
Democratic	Republic	of		
Congo			Elbit Systems	1
Democratic	Republic	of		
Congo			Fluor Corp.	1
D	D 11	6		
Democratic	Republic	of		
Congo			Fujitsu	1
Democratic	Republic	of		
Congo	1	-	General Electric	1
congo				
Democratic	Republic	of		
Congo			Honeywell International	1
Democratic	Republic	of		
Congo			IHI Corp.	1
Democratic	Republic	of		
Democratic	Republic	01	VDD	1
Congo			KBR	1
Democratic	Republic	of		
Congo	Ŧ		Leonardo	1
6-				
L			ı	ı

	D 11'	6		
Democratic	Republic	of		
Congo			Meggitt	1
Democratic	Republic	of		
Congo			QinetiQ	1
Democratic	Republic	of		
Congo			Rheinmetall	1
0				
Democratic	Republic	of		
Congo	-		Saab	1
Congo			Saab	1
Democratic	Republic	of	Science Applications	
	Republic	01		1
Congo			International Corp.	1
Democratic	Dopublic	of		
	Republic	01		
Congo			SMITH WESSON BRANDS	1
Democratic	Republic	of		
Congo			Teledyne Technologies	1
Democratic	Republic	of		
Congo			TransDigm Group	1
C				
Democratic	Republic	of		
Congo			WOOSU AMS CO LTD	1
00180				-
Egypt			Aerojet Rocketdyne	1
-87 F				
Egypt			Austal	1
<i>67</i> г -				
Egypt			Babcock International Group	1
UJ I				
Egypt			BAE Systems	1
Egypt			BWX Technologies	1
			C	
Egypt			Dassault Aviation	1
L				

Egypt	Elbit Systems	1
Egypt	Fluor Corp.	1
Egypt	Huntington Ingalls Industries	1
Egypt	Jacobs Engineering Group	1
Egypt	KBR	1
	KRATOS DEFENSE AND	
Egypt	SECURITY SOLUTIONS	1
	L3HARRIS	
Egypt	TECHNOLOGIES INC	1
Egypt	Leonardo	1
Egypt	LIG Nex1	1
Egypt	ManTech International Corp.	1
Egypt	Moog	1
Egypt	Northrop Grumman Corp.	1
Egypt	Oshkosh Corp.	1
Egypt	QinetiQ	1
Egypt	Rheinmetall	1
Egypt	Saab	1
	Science Applications	
Egypt	International Corp.	1
Egypt	Teledyne Technologies	1
Egypt	Vectrus	1

Egypt	ViaSat	1
0.71		
Iraq	AECOM	1
Iraq	BAE Systems	1
Iraq	Boeing	1
Iraq	Fujitsu	1
Iraq	General Dynamics Corp.	1
Iraq	Lockheed Martin Corp.	1
Iraq	Mitsubishi Electric Corp.	1
Iraq	Mitsubishi Heavy Industries	1
Iraq	NEC Corp.	1
Iraq	Raytheon	1
	Science Applications	
Iraq	International Corp.	1
Iraq	TransDigm Group	1
Libya	Airbus Group	1
Libya	ASELSAN	1
	ASELSAN ELEKTRONIK	
Libya	SANAYI	1
Libya	Austal	1
Libya	Dassault Aviation	1
Libya	Fluor Corp.	1
		1

		1
Libya	Huntington Ingalls Industries	1
Libya	Kawasaki Heavy Industries	1
Libya	Leonardo	1
Libya	Meggitt	1
Libya	Mitsubishi Heavy Industries	1
Libya	Moog	1
Libya	QinetiQ	1
Libya	Rheinmetall	1
Libya	Rolls-Royce	1
Libya	Serco Group	1
Libya	ST Engineering	1
	STURM RUGER	
Libya	COMPANY	1
Libya	WOOSU AMS CO LTD	1
Somalia	Airbus Group	1
Somalia	Amphenol Corp.	1
Somalia	BAE Systems	1
Somalia	Ball Corp.	1
Somalia	Bharat Electronics	1
Somalia	BWX Technologies	1

	1	Γ
Somalia	Fujitsu	1
Somalia	General Electric	1
Somalia	Hanwha Aerospace	1
Somalia	Honeywell International	1
Somalia	Huntington Ingalls Industries	1
Somalia	Jacobs Engineering Group	1
Somalia	L3 Technologies	1
Somalia	Leidos	1
Somalia	Lockheed Martin Corp.	1
Somalia	ManTech International Corp.	1
Somalia	Moog	1
Somalia	NEC Corp.	1
Somalia	Rolls-Royce	1
Somalia	Saab	1
Somalia	Textron	1
Somalia	ViaSat	1
South Sudan	AECOM	1
South Sudan	Airbus Group	1
South Sudan	Babcock International Group	1
South Sudan	Bharat Electronics	1
South Sudan	Boeing	1
		l

Curtiss-Wright Corp.	1
Fujitsu	1
Hanwha Aerospace	1
Kawasaki Heavy Industries	1
Korea Aerospace Industries	1
L3HARRIS	
TECHNOLOGIES INC	1
LIG Nex1	1
ManTech International Corp.	1
Meggitt	1
Mitsubishi Heavy Industries	1
Moog	1
NEC Corp.	1
Northrop Grumman Corp.	1
QinetiQ	1
Rheinmetall	1
Rolls-Royce	1
Safran	1
Science Applications	
International Corp.	1
STURM RUGER	
COMPANY	1
	Fujitsu Fujitsu Fujitsu Fujitsu Fujitsu Fujitsu Fujitsu Fuawasaki Heavy Industries Korea Aerospace Industries L3HARRIS TECHNOLOGIES INC LIG Nex1 LIG Nex1 ManTech International Corp. Meggitt Mitsubishi Heavy Industries Moog NEC Corp. Northrop Grumman Corp. QinetiQ Rheinmetall Rheinmetall Rolls-Royce Safran Science Applications International Corp. STURM RUGER

South Sudan	Teledyne Technologies	1
South Sudan	Textron	1
South Sudan	ThyssenKrupp	1
South Sudan	TransDigm Group	1
South Sudan	Vectrus	1
Sudan	Boeing	1
Sudan	BWX Technologies	1
Sudan	Elbit Systems	1
Sudan	General Electric	1
Sudan	Huntington Ingalls Industries	1
Sudan	IHI Corp.	1
Sudan	Korea Aerospace Industries	1
Sudan	Leonardo	1
Sudan	Lockheed Martin Corp.	1
Sudan	ManTech International Corp.	1
Sudan	Northrop Grumman Corp.	1
Sudan	SMITH WESSON BRANDS	1
	STURM RUGER	
Sudan	COMPANY	1
Sudan	Textron	1
Syria	AECOM	1

Syria	Airbus Group	1
Syria	Amphenol Corp.	1
Syria	Boeing	1
Syria	CAE	1
Syria	Curtiss-Wright Corp.	1
Syria	Fincantieri	1
Syria	Fluor Corp.	1
Syria	General Dynamics Corp.	1
Syria	General Electric	1
Syria	Honeywell International	1
Syria	Huntington Ingalls Industries	1
Syria	IHI Corp.	1
Syria	Jacobs Engineering Group	1
	L3HARRIS	
Syria	TECHNOLOGIES INC	1
Syria	LIG Nex1	1
Syria	Lockheed Martin Corp.	1
Syria	Mitsubishi Heavy Industries	1
Syria	Moog	1
Syria	Rheinmetall	1
Syria	Safran	1

a :		1
Syria	Teledyne Technologies	1
Syria	Textron	1
Syria	Thales	1
Syria	ViaSat	1
Yemen	AECOM	1
Yemen	Aerojet Rocketdyne	1
Yemen	Austal	1
Yemen	CACI International	1
Yemen	Dassault Aviation	1
Yemen	Fluor Corp.	1
Yemen	Hindustan Aeronautics	1
Yemen	IHI Corp.	1
Yemen	Jacobs Engineering Group	1
Yemen	Kawasaki Heavy Industries	1
Yemen	Korea Aerospace Industries	1
Yemen	L3 Technologies	1
	L3HARRIS	
Yemen	TECHNOLOGIES INC	1
Yemen	Leidos	1
Yemen	Leonardo	1
Yemen	LIG Nex1	1

YemenMitsubishi Electric Corp.1YemenMitsubishi Heavy Industries1YemenNorthrop Grumman Corp.1YemenQinetiQ1YemenRheinmetall1YemenScience Applications International Corp.1YemenThyssenKrupp1YemenTransDigm Group1AfghanistanAECOM<AfghanistanBharat Electronics<AfghanistanCACI International<AfghanistanCurtiss-Wright Corp.<AfghanistanElbit Systems<AfghanistanFluor Corp.<AfghanistanFluor Corp.<AfghanistanFluor Corp.<AfghanistanFluor Corp.<AfghanistanFluor Corp.<AfghanistanFluor Corp.<AfghanistanFluor Corp.<AfghanistanFluor Corp.<AfghanistanFluor Corp.AfghanistanFluor Corp. <th>Yemen</th> <th>Meggitt</th> <th>1</th>	Yemen	Meggitt	1
YemenNorthrop Grumman Corp.1YemenQinetiQ1YemenRheinmetall1YemenScience International Corp.1YemenThyssenKrupp1YemenTransDigm Group1AfghanistanAECOM<	Yemen	Mitsubishi Electric Corp.	1
YemenQinetiQ1YemenRheinmetall1YemenScienceApplicationsYemenInternational Corp.1YemenThyssenKrupp1YemenTransDigm Group1AfghanistanAECOM<	Yemen	Mitsubishi Heavy Industries	1
YemenRheinmetall1YemenScience International Corp.1YemenThyssenKrupp1YemenTransDigm Group1AfghanistanAECOM<	Yemen	Northrop Grumman Corp.	1
Image: Applications PemenScience Applications International Corp.IYemenThyssenKrupp1YemenTransDigm Group1AfghanistanAECOMAfghanistanAustalAfghanistanBharat ElectronicsAfghanistanBooz Allen HamiltonAfghanistanCACI InternationalAfghanistanCurtiss-Wright Corp.AfghanistanDassault AviationAfghanistanFluor Corp.AfghanistanFluor Corp.AfghanistanFluor Corp.AfghanistanFluor Corp.	Yemen	QinetiQ	1
YemenInternational Corp.1YemenThyssenKrupp1YemenTransDigm Group1AfghanistanAECOM<	Yemen	Rheinmetall	1
YemenThyssenKrupp1YemenTransDigm Group1AfghanistanAECOMAfghanistanAustalAfghanistanBharat ElectronicsAfghanistanBooz Allen HamiltonAfghanistanCACI InternationalAfghanistanDassault AviationAfghanistanElbit SystemsAfghanistanFluor Corp.AfghanistanFluor Sorp.AfghanistanFluor Sorp.		Science Applications	
YemenTransDigm Group1AfghanistanAECOMAfghanistanAustalAfghanistanBharat ElectronicsAfghanistanBooz Allen HamiltonAfghanistanCACI InternationalAfghanistanCurtiss-Wright Corp.AfghanistanDassault AviationAfghanistanElbit SystemsAfghanistanFluor Corp.AfghanistanFluor Sorp.	Yemen	International Corp.	1
AfghanistanAECOM<AfghanistanAustal<	Yemen	ThyssenKrupp	1
AfghanistanAustalAfghanistanBharat ElectronicsAfghanistanBooz Allen HamiltonAfghanistanCACI InternationalAfghanistanCurtiss-Wright Corp.AfghanistanDassault AviationAfghanistanElbit SystemsAfghanistanFluor Corp.AfghanistanFluor Sorp.	Yemen	TransDigm Group	1
AfghanistanBharat ElectronicsAfghanistanBooz Allen HamiltonAfghanistanCACI InternationalAfghanistanCurtiss-Wright Corp.AfghanistanDassault AviationAfghanistanElbit SystemsAfghanistanFluor Corp.AfghanistanFluor Corp.	Afghanistan	AECOM	<
AfghanistanBooz Allen HamiltonAfghanistanCACI InternationalAfghanistanCurtiss-Wright Corp.AfghanistanDassault AviationAfghanistanElbit SystemsAfghanistanFluor Corp.AfghanistanFluor Corp.	Afghanistan	Austal	<
AfghanistanCACI InternationalAfghanistanCurtiss-Wright Corp.AfghanistanDassault AviationAfghanistanElbit SystemsAfghanistanFluor Corp.AfghanistanFluor Corp.	Afghanistan	Bharat Electronics	<
AfghanistanCurtiss-Wright Corp.AfghanistanDassault AviationAfghanistanElbit SystemsAfghanistanFluor Corp.AfghanistanFujitsu	Afghanistan	Booz Allen Hamilton	<
AfghanistanDassault AviationAfghanistanElbit SystemsAfghanistanFluor Corp.AfghanistanFujitsu	Afghanistan	CACI International	<
AfghanistanElbit Systems<AfghanistanFluor Corp.AfghanistanFujitsu	Afghanistan	Curtiss-Wright Corp.	<
AfghanistanFluor Corp.<AfghanistanFujitsu	Afghanistan	Dassault Aviation	<
Afghanistan     Fujitsu	Afghanistan	Elbit Systems	<
	Afghanistan	Fluor Corp.	<
Afghanistan   General Dynamics Corp.   <	Afghanistan	Fujitsu	<
	Afghanistan	General Dynamics Corp.	<

Afahanistar	Concert Electric	
Afghanistan	General Electric	<
Afghanistan	Honeywell International	<
Afghanistan	Huntington Ingalls Industries	<
Afghanistan	Jacobs Engineering Group	<
Afghanistan	Kawasaki Heavy Industries	<
Afghanistan	KBR	<
	KRATOS DEFENSE AND	
Afghanistan	SECURITY SOLUTIONS	<
Afghanistan	LIG Nex1	<
Afghanistan	Lockheed Martin Corp.	<
Afghanistan	ManTech International Corp.	<
Afghanistan	Moog	<
Afghanistan	Northrop Grumman Corp.	<
Afghanistan	Oshkosh Corp.	<
Afghanistan	Rheinmetall	<
	Science Applications	
Afghanistan	International Corp.	<
Afghanistan	Serco Group	<
Afghanistan	ST Engineering	<
Afghanistan	Textron	<
Afghanistan	Vectrus	<

Afghanistan	WOOSU AMS CO LTD	<
Central African Republic	Airbus Group	<
Central African Republic	Amphenol Corp.	<
Central African Republic	ASELSAN	<
	ASELSAN ELEKTRONIK	
Central African Republic	SANAYI	<
Central African Republic	General Electric	<
Central African Republic	Hanwha Aerospace	<
Central African Republic	Hindustan Aeronautics	<
Central African Republic	Honeywell International	<
Central African Republic	Lockheed Martin Corp.	<
Central African Republic	Melrose Industries	<
Central African Republic	Rafael	<
Central African Republic	ST Engineering	<
Central African Republic	Teledyne Technologies	<
Democratic Republic of		
Congo	Airbus Group	<
Democratic Republic of		
Congo	BAE Systems	<
Democratic Republic of		
Congo	Bharat Electronics	<

	~			,
Democratic	Republic	of		
Congo			Dassault Aviation	<
Democratic	Republic	of		
Congo			Hanwha Aerospace	<
Democratic	Republic	of		
Congo			Kawasaki Heavy Industries	<
C			,	
Democratic	Republic	of		
Congo			LIG Nex1	<
Congo				
Democratic	Republic	of		
Congo	1		ManTech International Corp.	<
Collgo			Wan reen mernational Corp.	
Democratic	Republic	of		
	Republic	01	Mitauhiahi Haarus Industaiaa	
Congo			Mitsubishi Heavy Industries	<
Democratic	Republic	of		
	Republic	01		
Congo			Oshkosh Corp.	<
Democratic	Dopublic	of	STURM RUGER	
	Republic	01		
Congo			COMPANY	<
Democratic	D	- 6		
Democratic	Republic	of		
Congo			ViaSat	<
Egypt			ASELSAN	<
			A CELCAN ELEVTRONUZ	
			ASELSAN ELEKTRONIK	
Egypt			SANAYI	<
-				
Egypt			Fujitsu	<
E arret			I 2 Technologia	
Egypt			L3 Technologies	<
Equat			NEC Com	
Egypt			NEC Corp.	<

	STURM RUGER	
Egypt	COMPANY	<
Egypt	Textron	<
Iraq	Aerojet Rocketdyne	<
Iraq	Amphenol Corp.	<
Iraq	Ball Corp.	<
Iraq	Fincantieri	<
Iraq	Fluor Corp.	<
Iraq	General Electric	<
Iraq	Hanwha Aerospace	<
Iraq	Honeywell International	<
Iraq	IHI Corp.	<
Iraq	Jacobs Engineering Group	<
Iraq	Kawasaki Heavy Industries	<
Iraq	KBR	<
Iraq	Korea Aerospace Industries	<
-	KRATOS DEFENSE AND	
Iraq	SECURITY SOLUTIONS	<
Iraq	Meggitt	<
Iraq	Oshkosh Corp.	<
Iraq	QinetiQ	<
		1

Iroa	Rheinmetall	
Iraq	Kileininetaii	<
Iraq	ST Engineering	<
	STURM RUGER	
Iraq	COMPANY	<
Iraq	Textron	<
Iraq	ThyssenKrupp	<
Libya	AECOM	<
Libya	Aerojet Rocketdyne	<
Libya	Amphenol Corp.	<
Libya	Ball Corp.	<
Libya	Boeing	<
Libya	Booz Allen Hamilton	<
Libya	CACI International	<
Libya	Curtiss-Wright Corp.	<
Libya	Elbit Systems	<
Libya	Fincantieri	<
Libya	General Dynamics Corp.	<
Libya	General Electric	<
Libya	Hanwha Aerospace	<
Libya	Jacobs Engineering Group	<
Libya	L3 Technologies	<

	L3HARRIS	
Libya	TECHNOLOGIES INC	<
Libya	Leidos	<
Libya	Lockheed Martin Corp.	<
Libya	ManTech International Corp.	<
Lioyu		
Libyo	Melrose Industries	
Libya	Menose industries	<
<b>T</b> 11		
Libya	Mitsubishi Electric Corp.	<
Libya	NEC Corp.	<
Libya	Northrop Grumman Corp.	<
Libya	Raytheon	<
Libya	Teledyne Technologies	<
Lioya	Teledyne Teennologies	
I :have	Textron	
Libya	Textron	<
<b>T</b> 11		
Libya	TransDigm Group	<
Libya	Vectrus	<
Libya	ViaSat	<
Somalia	AECOM	<
Somalia	CAE	<
Somalia	Dassault Aviation	<
Juliana		~
Somolio	Elbit Systems	
Somalia	Elbit Systems	<
Somalia	Kawasaki Heavy Industries	<
Somalia	Melrose Industries	<

<b></b>		Γ
Somalia	Mitsubishi Electric Corp.	<
Somalia	Northrop Grumman Corp.	<
Somalia	QinetiQ	<
Somalia	Raytheon	<
Somalia	Rheinmetall	<
Somalia	Safran	<
Somalia	SMITH WESSON BRANDS	<
Somalia	Thales	<
South Sudan	Aerojet Rocketdyne	<
South Sudan	BAE Systems	<
South Sudan	BWX Technologies	<
South Sudan	CACI International	<
South Sudan	Dassault Aviation	<
South Sudan	Elbit Systems	<
South Sudan	Fincantieri	<
South Sudan	General Dynamics Corp.	<
South Sudan	L3 Technologies	<
South Sudan	Leidos	<
South Sudan	Lockheed Martin Corp.	<
South Sudan	Melrose Industries	<
South Sudan	Mitsubishi Electric Corp.	<

South Sudan	Saab	<
South Sudan	SMITH WESSON BRANDS	<
South Sudan	ST Engineering	<
South Sudan	Thales	<
South Sudan	WOOSU AMS CO LTD	<
Sudan	ASELSAN	<
	ASELSAN ELEKTRONIK	
Sudan	SANAYI	<
Sudan	Booz Allen Hamilton	<
Sudan	Saab	<
Sudan	Teledyne Technologies	<
Syria	Ball Corp.	<
Syria	Bharat Electronics	<
Syria	Booz Allen Hamilton	<
Syria	BWX Technologies	<
Syria	Dassault Aviation	<
Syria	Fujitsu	<
	KRATOS DEFENSE AND	
Syria	SECURITY SOLUTIONS	<
Syria	Leonardo	<
Syria	Mitsubishi Electric Corp.	<

~ ·		
Syria	NEC Corp.	<
Syria	Northrop Grumman Corp.	<
Syria	Oshkosh Corp.	<
Syria	QinetiQ	<
Syria	Saab	<
	Science Applications	
Syria	International Corp.	<
Syria	SMITH WESSON BRANDS	<
	STURM RUGER	
Syria	COMPANY	<
Syria	ThyssenKrupp	<
Syria	TransDigm Group	<
Yemen	Amphenol Corp.	<
Yemen	Babcock International Group	<
Yemen	Fincantieri	<
Yemen	Rafael	<
Yemen	Serco Group	<