The Labor Market in Norway: 2000-2018

BY Øivind A. Nilsen

DISCUSSION PAPER





Institutt for samfunnsøkonomi Department of Economics

SAM 04/2020

ISSN: 0804-6824 April 2020

This series consists of papers with limited circulation, intended to stimulate discussion.

The Labor Market in Norway, 2000-2018

Øivind A. Nilsen[•] (Norwegian School of Economics, and IZA-Bonn)

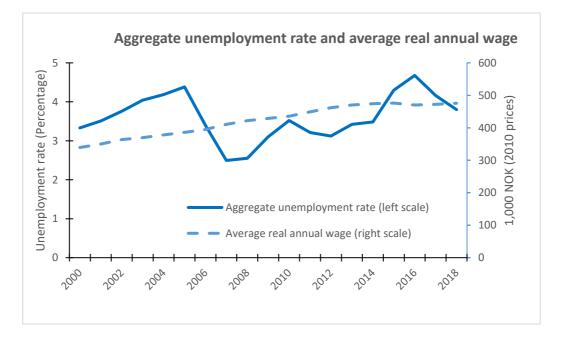
February 2020

Teaser: Negative consequences of falling oil prices were offset by real wage flexibility, reduced immigration and labor reallocation

Keywords: Wages, unemployment, Norway, gender equality, tripartism.

Elevator pitch: Norway has a rather high labor force participation rate and a very low unemployment rate. Part of the reason for this fortunate situation is the so-called "tripartism": a broad agreement among unions, employers and government to maintain a high level of coordination in wage bargaining. This has led to downward real wage flexibility, which has lessened the effects of negative shocks to the economy. Reduced net immigration, especially from neighboring countries, also mitigated the negative effects of the oil price drop in 2014. A potential drawback of tripartism is the difficulty of reducing employee absences and disability.

Graphical Abstract



Source: https://data.oecd.org/unemp/unemployment-rate.htm (unemployment rate, 15-64 year olds); Statistics Norway

https://www.ssb.no/statistikkbanken/SelectVarVal/Define.asp?subjectcode=al&ProductId=al&MainTable=NRA rslonnSnitt&SubTable=1&PLanguage=1&nvl=True&Qid=0&gruppe1=Hele&VS1=&mt=0&KortNavnWeb=kn r&CMSSubjectArea=&StatVariant=&checked=true (Annual earnings. Real values. Average for all employees)

[•] Department of Economics, Norwegian School of Economics, N-5045 Bergen, Norway. Email address: oivind.nilsen@nhh.no

Key findings:

Pros:

- Both men and women enjoy high employment.
- Real wage flexibility has helped combat unemployment, especially after the drop in oil prices in 2014.
- Unemployment is quite low, also among young individuals.
- There is a downward-sloping trend of part-time work among women.
- Wages are compressed, and wage inequality is rather small and relatively stable.

Cons:

- Worker absences due to sickness as well as disability rates are high, putting pressure on the welfare state.
- The overall employment rate is trending downwards possibly related to an aging population.
- The labor market is highly gender segregated with respect to sector and occupation.
- The school drop-out rate has started to increase among young men.

Author's Main Message:

Overall, the Norwegian labor market is performing very well. The severe drop in oil prices in 2014 led to fewer jobs in the oil sector. However, the downward flexibility of real wages and increased demand in other export-oriented industries dampened any potential negative employment effects. The employment rate among women is very high, but there are challenges due to a gender segregated job market and a persistent raw gender wage gap of 15%. Norway's substantial welfare system helps parents remain in the labor market, but an ageing workforce and high worker absenteeism due to illness and disability are concerning.

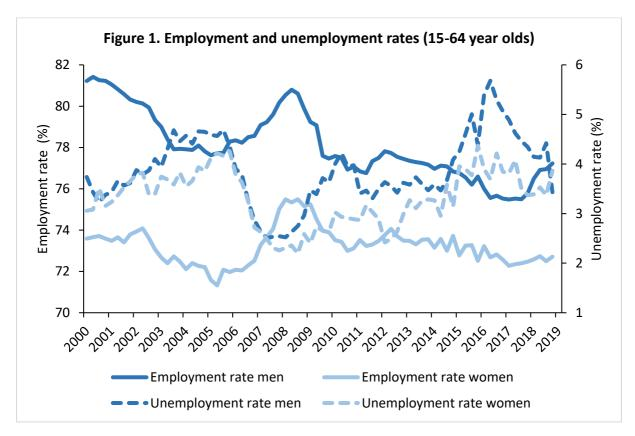
Motivation:

One important factor behind the well-functioning Norwegian labor market, with low unemployment and rather high employment rates for both men and women, is the so-called "tripartism". This involves cooperation amongst unions, employers and government to generate competitiveness through modest wage increases, thereby ensuring high employment. However, this tripartism might come at a cost of high worker absence and disability rates, which are not directly related to health conditions. This raises concerns about the sustainability of the welfare state and of the successful macroeconomic aspects of labor-market policy.

Discussion of pros and cons

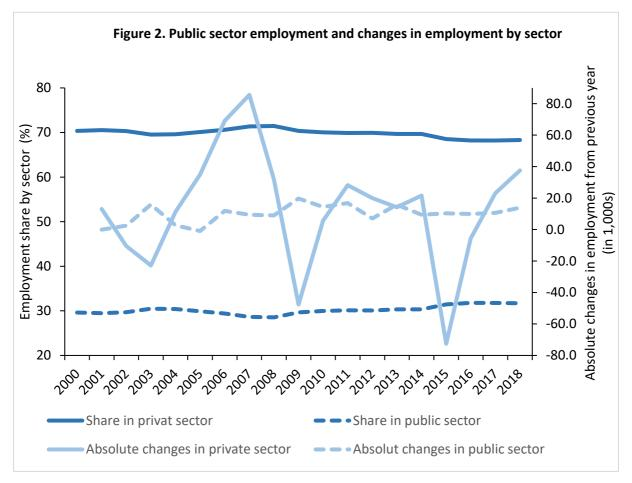
Employment and unemployment

By international comparison, the employment rate is very high in Norway, both for men and women (see Figure 1). The overall employment rate of 75% is exceeded by for instance Germany (76%), Sweden (77%), and Switzerland (80%). Moreover, women now account for 47% of the workforce, which is very high internationally. Employment rates of both men and women have decreased since 2000 and especially over the last decade; in 2018, they were 77% for men and 73% for women.



Source: OECD; https://data.oecd.org/emp/employment-rate.htm#indicator-chart; https://data.oecd.org/unemp/unemployment-rate.htm

The rather high employment rates are mirrored by low unemployment rates, which were 4% for men and 3.5% for women in 2018. The youth unemployment rate (among 15-24 year olds) is also close to the OECD average (11.1% and 10.1% in Norway 2018:Q4, women and men respectively, 10.7% and 11.4% in the OECD as a whole). The fluctuations in unemployment have been larger for men than for women. This is related to a highly gender-segregated labor market, where men dominate those sectors that face stronger international competition, such as the petroleum industry and manufacturing. Sectors where women typically work are education, health and public services. These latter sectors are usually less subject to fluctuations. The slump in oil prices in 2014, followed by a drop in investment in the petroleum industry, has



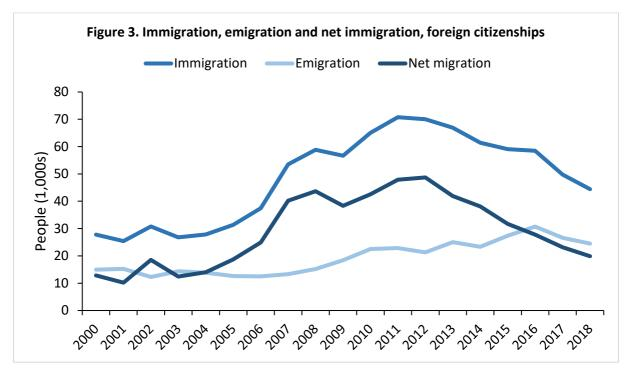
thus led to a slight increase in the unemployment rate during the last several years, especially among men.

Source: Statistics Norway

https://www.ssb.no/statbank/table/07979/tableViewLayout1/?loadedQueryId=10022081 & timeType=top & timeValue=10

One potential way to combat increasing unemployment is to create more workplaces in the public sector. When looking at the share of public sector employment relative to the total number of employed, this ratio has grown somewhat since 2000 (see Figure 2). However, there does not seem to have been any particular activity in recent years in response to the oil price drop. This can be seen as an example of the Baumol effect, where increasing employment in the service sector and declining employment level in the manufacturing sector are observed. Using 2013 as a benchmark, as the drop in the oil prices took place in 2014, the absolute increase in public employment between 2013 and 2016 was 30,000, while the decrease in private employment was 56,000. Having said this, the relative employment increase between 2013 and 2018 is 7% in public sector and 0.2% in private sector. Nevertheless, the increase in public-sector employment seems to follow a long-term trend and is relatively unaffected by

business-cycle fluctuations. Private-sector employment, on the other hand, has been much more volatile, following business cycle fluctuations quite closely.

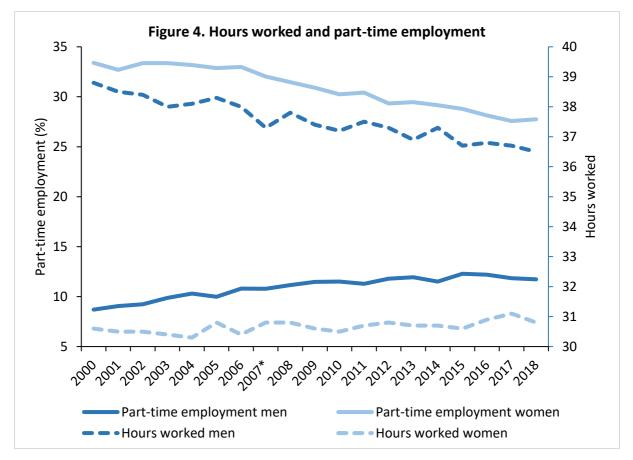


Source: Statistics Norway, https://www.ssb.no/en/statbank/table/05394/

Another factor behind the rather modest effect of the drop in oil prices is reduced net migration from nearby countries (Figure 3), especially Sweden and Poland, which served to dampen the pressure in the Norwegian labor market. This is partly driven by the depreciation of the Norwegian Krone and the improved labor market in Sweden.

Hours worked

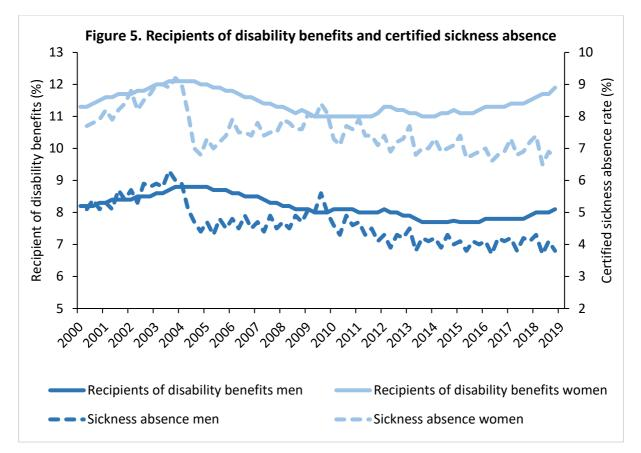
In 2018, the average number of hours worked per year was 1416, below the OECD average of 1734 hours, and far below the US average of 1786 hours. Full-time work in Norway is 37.5 hours per week. When examining registered hours worked, it becomes apparent that men are working full-time weekly hours, while women on average are working shorter hours, 31 hours per week (Figure 4). Approximately 12% of men work part time, in contrast to 28% of women. This difference is related to child rearing, as women still take the main responsibility for childcare. The share of women working part-time in Norway is significantly higher than the EU average, though it has been decreasing since the turn of the century.



Source: Part-time work – OECD, https://data.oecd.org/emp/part-time-employment-rate.htm#indicator-chart; Hours worked, (2000-2007) http://ssb.no/a/samfunnsspeilet/utg/200705/08/tab-2007-12-12-01.html, (2007) http://www.ssb.no/a/publikasjoner/pdf/sa_98/kap7.pdf, (2008-2018) https://www.ssb.no/en/statbank/table/07855/

Absence due to disability and sickness

As seen in Figure 1, unemployment rates are relatively low in Norway. However, it has been suggested that the high proportion of the working-age population receiving disability benefits in Norway represents disguised unemployment [1]. It has been found that approximately 28% of all new disability recipient cases are related to restructuring and job destruction. Thus, a large percentage of disability insurance claims can be directly attributed to job displacement and to other adverse shocks to employment opportunities. Because disability in Norway is treated as an absorbing state—once on disability benefits, workers typically do not move back into employment, benefits are essentially permanent until the official retirement age of 67. This represents a serious concern about the labor market. Additionally, researchers have found a significant positive intergenerational correlation in the receipt of disability pensions, such that offspring of disability recipients have a higher probability of ending up as disability recipients compared to otherwise identical individuals (see, for instance, [2]). This implies that another concern is the potential spillover effect onto future generations in the workforce.

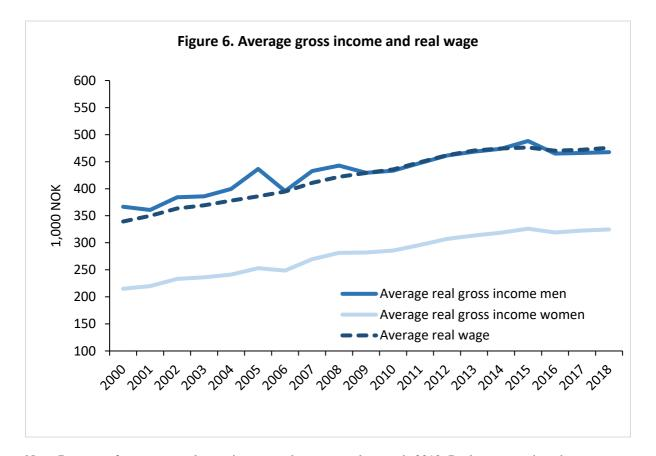


Note: Population aged 18-67. Quarterly movements of the employment and unemployment rate are shown. Sickness absence is not seasonally adjusted. The method used to reflect absences changed after 2007.

Source: Norwegian Labour and Welfare Administration (disability – https://www.nav.no/no/nav-og-samfunn/statistikk/aap-nedsatt-arbeidsevne-og-uforetrygd-statistikk/uforetrygd, and https://www.nav.no/no/nav-og-samfunn/statistikk/aap-nedsatt-arbeidsevne-og-uforetrygd-statistikk/uforetrygd/arkiv-uforetrygd_kap, , and Statistics Norway (sickness absence) https://www.ssb.no/statbank/table/08323/

Figure 5 (left axis) shows disability recipiency rates for both men and women from 2000 to 2018. As seen in the figure, a fairly constant 11% to 12% of the female population aged 18-67 has received disability benefits during this period, but with an upward trend the latter years. For men, the corresponding numbers are between 8 and 9 percent. Among 60-64 year-olds, one-third of women and nearly one-quarter of men are on disability benefits. This offers a clear indication that disability benefits are an important route to early retirement. OECD numbers show that the disability benefit recipient rate in Norway, together with the other Scandinavian countries, is considerably higher than the average across all OECD countries. Even though eligibility for disability benefits is primarily based on an individual's health status, other factors are also taken into consideration, such as age, education, ability, and labor market prospects. The large number of disability benefit recipients reduces the potential workforce and threatens the sustainability of the welfare state.

Not only is the number of recipients of disability benefits alarmingly high, but the proportion of employee absences due to sickness is also very high in Norway, and much higher for women than for men. The generosity of the welfare state is likely to be part of the explanation for the high incidence of sickness absence as well as the disability numbers. The average replacement rate when someone is on disability benefits is 50–60% before taxes. Due to the progressive income tax and allowances, the replacement rate after tax is considerably higher. The replacement rate for sickness absence is 100% from the first day of sickness, and one is eligible for sickness absence benefits for up to 12 months. Beyond 12 months, workers are eligible for rehabilitation or disability benefits if their work capacity is reduced by at least 50%.



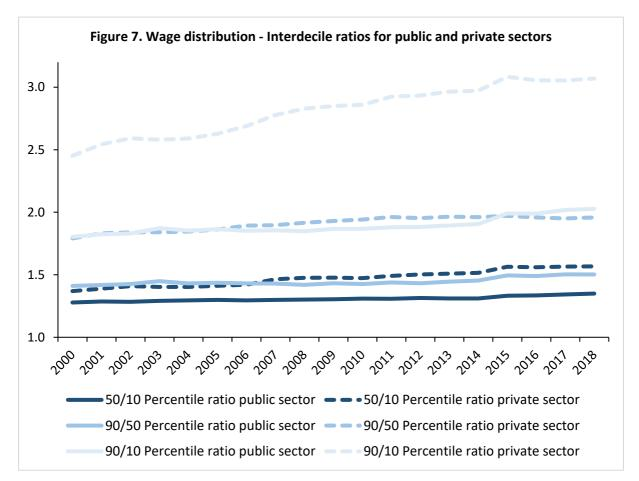
Wage and earnings

Note: Base year for average real gross income and average real wages is 2010. Real wages are based on calculations taken from the National Accounts. The number is meant to be a measure of the real wage for a full-time worker. The real gross income is based on tax registers, and no adjustments are made to control for part time work or varying annual hours worked.

Source: Statistics Norway https://www.ssb.no/statbank/table/03068/ (nominal earnings), https://www.ssb.no/statbank/table/08184/ (CPI), https://www.ssb.no/en/statbank/table/09786/ (average real wage)

The raw gender income gap has been quite stable over the sample period, as Figure 6 demonstrates. Women earn on average 15-16% less than men. Norway's failure to close this gap contrasts with the EU-27 average, where the unadjusted gender pay gap decreased by 1.5 percentage points over the same period. The gender income gap is partly driven by a substantial gender difference in the distribution of wealth.

While there has not been significant progress with respect to the gender wage gap in Norway, wages have played an important role in the country's overall economic success. Tripartism and its resulting real wage flexibility are important factors in explaining the relatively high employment rate and low unemployment rate over the previous decades, and particularly so after the oil price drop in 2014. The real wage increase was very modest in 2015, and even negative in 2016. The tripartism is aided by the high degree of unionization (approximately 55%) in Norway, and an even higher union coverage - the share of workers covered by collective agreements - (almost 80%). The role of the government in this collaboration is to support coordination through institutional arrangements, but also to give signals about related issues, such as pension reforms, labor market regulations, efforts in battling unemployment, absenteeism, undeclared work, and poor working conditions. The collective agreements have also resulted in substantial wage compression.



Note:.90/10 percentile ratio = wages at the 90th percentile divided by wages at the 10th percentile; other ratios analog.

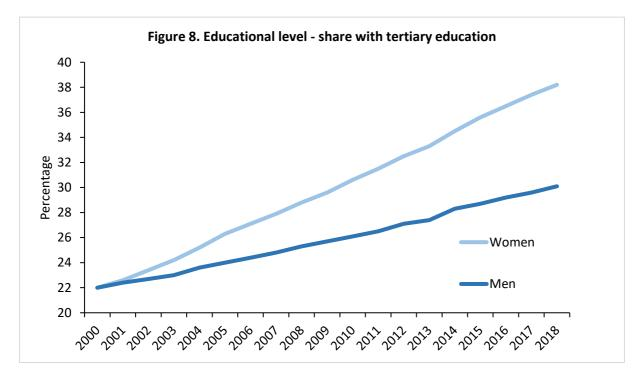
Source: Author's own calculation based on data from Statistics Norway (2000-2008) <u>https://www.ssb.no/statistikkbanken/SelectVarVal/Define.asp?MainTable=LonnSektor&KortNavnWeb=lonnans</u> <u>att&PLanguage=0&checked=true</u> <u>https://www.ssb.no/statistikkbanken/SelectVarVal/Define.asp?subjectcode=al&ProductId=al&MainTable=Lon</u> <u>nAnsKjDesSekt&SubTable=1&PLanguage=0&nvl=True&Qid=0&gruppe1=Hele&gruppe2=Hele&gruppe3=</u> <u>Hele&gruppe4=Hele&VS1=Kjonn3&VS2=Desiler3&VS3=SektorLonn&VS4=&mt=0&KortNavnWeb=lonnans</u> <u>att&CMSSubjectArea=&StatVariant=&checked=true</u> <u>https://www.ssb.no/statistikkbanken/SelectVarVal/Define.asp?MainTable=Lonnansatt08&KortNavnWeb=lonnan</u> <u>nsatt&PLanguage=0&checked=true</u>

Wage compression in Norway is more significant in the public than in the private sector (Figure 7), which is to be expected. It is also evident that wage compression has been rather stable over time, especially in the public sector. Turning to the private sector, the 90/10 ratio increased from 2.4 in 2000 to 3.1 in 2018 showing that the inequality between high- and low- wage earners has grown over time. This suggests that the traditional solidarity in the labor market may be under pressure. A closer look suggests that the rise in inequality was particularly noticeable during the five most recent years. Globalization and skill-biased technological change are often offered as explanations for growing inequality in developed countries ([3]).

Nevertheless, across OECD countries, Norway ranks low in terms of income inequality as measured by the 90/10 ratio. Only the Sweden, Italy, and Belgium have a lower ratio (see [4, Figure 2.6] OECD numbers from 2017).

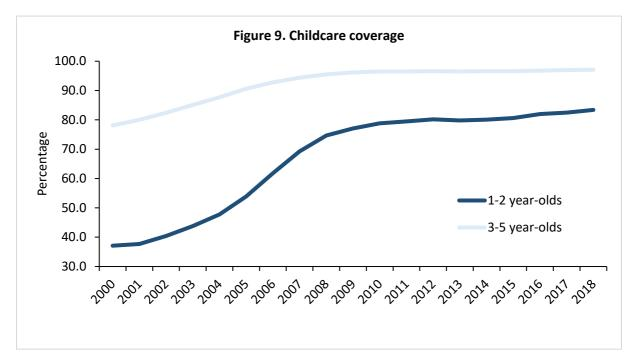
Gender balance

The employment rate for women has been high by international comparison for several decades. One important factor behind the general trend is increasing entry into higher education by women. In 2000, women overtook men in the proportion with higher education (more than 13 years), and since then men have fallen further behind (Figure 8).



Source: Statistics Norway https://www.ssb.no/en/statbank/table/09429/

Another potential explanation for the high female employment rate is the availability of subsidized childcare. As shown in Figure 9, for older pre-school children (3-5 years), childcare coverage is above 95% (all children in Norway start elementary school in the calendar year they turn six). Among the youngest children, aged 1-2 years, the coverage rate is 80%. These rates are high from an international perspective.



Note: Comparable numbers do not exist for 2000. Source: Statistics Norway https://www.ssb.no/en/statbank/table/04903/

The other pillar of Norwegian family policy is paid maternity leave, including jobprotected leave, to facilitate the combination of family care and work. Since 1993, parents are entitled to at least 42 weeks of parental leave, including 4 weeks of paternity leave. The number of compensated weeks has been steadily increasing over time, and since 2014 parents have received a total of 49 weeks (split between both parents). In 2013, the paternity quota was 14 out of 49 weeks, which the family lost if the father did not take the paid leave. The father's quota was reduced in 2014 but was increased in 2018 (to fifteen weeks) and further in 2019 (to nineteen weeks). There is an ongoing debate about whether the gender wage gap is partly explained by the length of maternity leave, and that the fathers' leave quota should be increased again as a result. This could affect female-male differences in the labor market, since almost all eligible fathers do take the minimum paternity leave allowed, and only very few take more.

Employment rates and education levels are high for Norwegian women compared to those in other countries, but women still enter very different occupations and industries than men, which creates a gender-segregated labor market. Most women in Norway work in the public sector (approximately two-thirds), – for example, education, care, and health. The majority of men work in the private sector (approximately two-thirds), with many working in manufacturing and construction. Typically, male-dominated occupations are vocational

training occupations, engineering, transport and agriculture. By contrast, female-dominated occupations often include kindergarten and primary school teaching, nursing and eldercare.

A final reason for the labor-market differences between men and women stems from the transition from school to work. The school drop-out rate for young men is higher than for young women. The completion rates of upper secondary education - the proportion of students entering a upper secondary education program who graduate within two years after the theoretical duration of the program - were 79% for girls and 71 % for boys in 2015 and very similar to the OECD average (see [5] – Figure A9.1, latest OECD numbers from 2015). The gender gap in completion rates is mirrored in Figure 8, showing educational attainment. With fewer low-skilled jobs available in Norway in recent years, men in particular are having a hard time getting established in the labor market. It is thus unsurprising that the increase in disability benefits among young adults is concentrated among men.

Limitations and gaps

Some observers argue that the true Norwegian unemployment rate is higher than what the current official numbers indicate, and that individuals on temporary training and rehabilitation programs should be counted in official unemployment statistics. The same is true with respect to individuals not eligible for unemployment benefits, typically students with no recent work experience. One alternative would be to have alternative measures of unemployment or underutilization, similar to those published by the US Bureau of Labor Statistics and other statistical agencies.

The generosity of the welfare state has contributed to the high participation rate of women and made it possible to combine family time and work time. It is still an open question, though, whether this generosity might come with a cost. Research has pointed out that women with children are less likely to be promoted than those without children, and that mothers tend to enter at lower-level jobs than non-mothers [6]. Despite this finding, a large part of the family gap (the differences between mothers and non-mothers) remains unexplained.

Summary and policy advice

The Norwegian economy has responded quite well to the drop in oil prices and associated slump in oil-related investments. Part of this is due to downward real wage flexibility and increased demand for labor in other industries. This latter increase has been stimulated by a depreciation of the Norwegian Kroner. Moreover, politicians have ignored the temptation to increase publicsector employment. This is a reasonable position given the need for structural changes in the Norwegian labor market – moving away from the petroleum industry and towards a greater focus on other industries.

A significant concern looking ahead though is related to the size of the workforce. Despite rather high migration rates, a fertility rate of only 1.56 in 2018, and an aging population coupled with high absenteeism and disability rates have reduced the workforce and increased pressure on public budgets. This threatens the sustainability of the welfare state. However, none of the political parties appears to be willing to cut benefits in response to this situation, and even if they were, such cuts might put the beneficial tripartite system under pressure.

Acknowledgments: The author thanks an anonymous referee and the IZA World of Labor editors for many helpful suggestions on earlier drafts. The author also thanks Felix Kapfhammer for excellent research assistance on an earlier version, and Astrid Kunze for valuable comments and suggestions.

Competing interests

The IZA World of Labor project is committed to the *IZA Guiding Principles of Research Integrity*. The author declares to have observed these principles.

Further Reading

OECD "Economic Surveys: Norway", Paris: OECD, n.d. OECD "Employment Outlook" (various years), Paris: OECD, n.d. "The National Budget 2020 - A summary", Royal Ministry of Finance, Oslo, Norway. "This is Norway 2019", Statistics Norway, Oslo, Norway

Key References

[1] Bratsberg, B., E. Fevang, and K. Røed. "Job loss and disability insurance", *Labour Economics* 24 (2013) 137–150

[2] Bratberg, E., Ø. A. Nilsen, and K. Vaage "Assessing the intergenerational correlation in disability pension recipiency", *Oxford Economic Papers*, 67(2), 2015, 205–226

[3] Acemoglu, D., and D. Autor "Skills, Tasks and Technologies: Implications for Employment and Earnings", *Handbook of Labor Economics* Vol. 4, Part B, (eds. O. Ashenfelter and D. Card), 2011, 1043-1171.

[4] OECD (2019) "OECD Economic Surveys Norway 2019," OECD Publishing, Paris.

[5] OECD (2017) "Education at a Glance," OECD Indicators, OECD Publishing, Paris.

[6] Kunze, A. "The family gap in career progression", *Research in Labor Economics* Vol. 41, (eds. S. Polachek and K. Tatsiramos) 2015, 115 – 142.

Issued in the series Discussion Papers 2019

2019

- **01/19** January, **Aline Bütikofer**, Christopher Cronin, Meghan Skira, "Employment Effects of Healthcare Policy: Evidence from the 2007 FDA Black Box Warning on Antidepressants"
- **02/19** February, **Ingar Haaland** and Cristopher Roth "Beliefs About Racial Discrimination and Support for Pro-Black Policies "
- **03/19** February, **Astrid Kunze** and Xingfei Liu, "Universal Childcare for the Youngest and the Maternal Labour Supply"
- **04/19** February, **Ingvild Almas, Alexander W. Cappelen, Bertil Tungodden**. "Cutthroat capitalism versus cuddly socialism: Are Americans more meritocratic and efficiency-seeking than Scandinavians?"
- **05/19** February, **Chang Koo Chi**, Kyoung Jin Choi. "Performance Measurement in Agency Models"
- 06/19 March, Alexander W. Cappelen, Ranveig Falch and Bertil Tungodden."The Boy Crisis: Experimental Evidence on the Acceptance of Males Falling Behind"
- **07/19** March, Frode Skjeret, **Frode Steen** and **Timothy G.A Wyndham**. "Paywalls and the demand for online news"
- **08/19** April, **Ola. H. Grytten** and Viktoriia Koilo. "The Financial Instability Hypothesis and the Financial Crisis in Eastern European Emerging Economies"
- **09/19** April, **Alexander W. Cappelen**, Johanna Mollerstrom, Bjørn-Atle Reme and **Bertil Tungodden.** "A Meritocratic Origin of Egalitarian Behavior"
- **10/19** April, **Fanny Landaud**. "From Employment to Engagement? Stable Jobs, Temporary Jobs, and Cohabiting Relationships"
- **11/19** May, **Ola Honningdal Grytten** and Viktoriia Koilo. "Evidence of the Environmental Kuznets Curve in Emerging Eastern European Economies"

- **12/19** June. Rune Midjord, Tomás Rodríguez Barraquer, and **Justin Valasek.** "Robust Information Aggregation Through Voting"
- **13/19** June. Eva M. Berger, **Henning Hermes**, Guenther Koenig, Felix Schmidt, and Daniel Schunk. "Self-regulation Training and Job Search Behavior: A Natural Field Experiment Within an Active Labor Market Program"
- 14/19 June. Henning Hermes, Martin Huschens, Franz Rothlauf and Daniel Schunk. "Motivating Low-Achievers—Relative Performance Feedback in Primary Schools"
- **15/19** August. Viktoriia Koilo and Ola **Honningdal Grytten.** "The Blue Maritime C luster Crisis Financial Instability and Supply Chain Management Effects"
- **16/19** September. Jonas Andersson, **Fred Schroyen** and Gaute Torsvik. "The impact of international tax information exchange agreements on the use of tax amnesty: evidence from Norway"
- 17/19 September. Ingrid Kristine Folgerø, Torfinn Harding and Benjamin S.Westby. "Going Fast or Going Green? Evidence from Environmental Speed Limits in Norway"
- **18/19** September. Julie Riise, Barton Willage and **Alexander Willén.** "Can Female Doctors Cure the Gender STEMM Gap? Evidence from Randomly Assigned General Practitioners"
- **19/19** September. Aline Bütikofer, Katrine V. Løken and Alexander Willén. "Building Bridges and Widening Gaps: Efficiency Gains and Equity Concerns of Labor Market Expansions"
- **20/19** September. Richard Friberg, **Frode Steen** and **Simen A. Ulsaker**. "Hump-shaped cross-price effects and the extensive margin in cross-border shopping"
- **21/19** July. Mai Nguyen-Ones, and **Frode Steen.** "Market Power in Retail Gasoline Markets"
- **22/19** October. Tunç Durmaz and **Fred Schroyen.** "Evaluating Carbon Capture and Storage in a Climate Model with Endogenous Technical Change"
- **23/19** November. **Henning Hermes** and Daniel Schunk. "If You Could Read My Mind An Experimental Beauty-Contest Game With Children"

24/19 December. **Vincent Somville.** "Having a Daughter Reduces Male Violence Against a Partner"

2020

- **01/20** January. Laura Khoury, Clément Brébion and Simon Briole. "Entitled to Leave: the impact of Unenployment Insurance Eligibility on Employment Duration and Job Quality"
- **02/20** January. Thomas Buser, **Alexander Cappelen**, Uri Gneezy, Moshe Hoffman and **Bertil Tungodden**. "Competitiveness, gender and handedness: a large-sample intercultural study"
- **03/20** February. **Patrick Bennett**, Chiara Ravetti and Po Yin Wong. "Losing in a Boom: Long-term Consequences of a Local Economic Shock for Female Labour Market Outcomes"
- 04/20 April. Øivind A. Nilsen. "The Labor Market in Norway: 2000-2018"





NORGES HANDELSHØYSKOLE Norwegian School of Economics

Helleveien 30 NO-5045 Bergen Norway

T +47 55 95 90 00 **E** nhh.postmottak@nhh.no **W** www.nhh.no



